

An Industry Practice Guide for Agile on Earned Value Management Programs

March 26, 2018

Version 1.2

National Defense Industrial Association (NDIA) 2101 Wilson Blvd., Suite 700 Arlington, VA 22201 (703) 522-1820 Fax (703) 522-1885 www.ndia.org

© 2018 National Defense Industrial Association, Integrated Program Management Division (IPMD)

Permission to copy and distribute this document is hereby granted provided this notice is retained on all copies, copies are not altered, and the NDIA IPMD is credited when the material is used to form other copyrighted documents.



Table of Contents

1	Intro	duction: EVM for Agile Programs	1
2	Agile 2.1 2.2 2.3 2.4	Program Planning Product Planning Release Planning Sprint Planning Daily Planning – Scrum Standup	3 4 5
3	Agile 3.1 3.2 3.3 3.4	EVM Performance Measurement Baseline (PMB) The Work Breakdown Structure (WBS) Integrated Master Plan (IMP) Integrated Master Schedule (IMS) Freeze Period Considerations	7 10 13
4	Struct 4.1 4.2 4.3 4.4 4.5 4.6 4.7	Control Account Plan Aligning Agile Progress Metrics with Earned Value Reporting Levels Computing & Reporting Earned Value Performance When Do You Take Credit for A Story? Feature Cost/Risk to be Considered When Establishing Baseline Variance from the Baseline: Examples with Agile EVM How to Use Agile Metrics to Forecast ETC/EAC	16 18 19 20
5	Mana 5.1 5.2 5.3 5.4 5.5	aging Baseline Change on Agile Programs Baseline Change Parameters Baseline Assumptions Baseline Change Scenarios Forecast Change Scenarios Agile/EV Recommendations	22 22 23 26
6	6.1 6.2 6.3	racting for Agile and EVM Defining the Agile Process Successful Agile Contracting Agile and EVM Solicitation Considerations Clauses and Agency Policy Citations Contractual Change in an Agile and EVM Environment	29 29 32 34
App	EVM Agile	A - EVM/Agile Data Dictionary Agile Data Dictionary Data Dictionary	40 46
App	endix	B - Examples of Agile EVM Progress Tracking Charts	60
		C - References	
App		D - Product Roadmap, Release Planning, and Rolling Wave Planning Products	



Release Planning: Cadence Release Plan	66
Aligning the Release Planning Results with the EVMS PMB	
Context and Role of the Product Roadmap, Relationship to the IMS	
Appendix E – IBR Considerations	71
Appendix F - Agile/EV Guide Contributors	76



Abbreviations and Acronyms

The abbreviations and acronyms listed here are used in the main body of the guide. Additional abbreviations and acronyms are included in the appendices.

ACO Administrative Contracting Officer

ACWP Actual Cost of Work Performed

AIS Automated Information System

AKA Also Known As

BAC Budget at Completion

BCR Baseline Change Request

BCWP Budgeted Cost for Work Performed BCWS Budgeted Cost for Work Scheduled

CA Control Account

CAM Control Account Manager

CAP Control Account Plan
CBB Contract Budget Base

CCB Configuration Control Board

CDRL Contract Data Requirements List

CFA Cognizant Federal Agency

CO Contracting Officer

COR Contracting Officer Representative

CSCI Computer Software Configuration Item

CPI Cost Performance Index

DCMA Defense Contract Management Agency

DFARS Defense Federal Acquisition Regulation Supplement

DID Data Item Description
DoD Department of Defense

DoDI Department of Defense Instruction

DRB Defect Review Board
EAC Estimate at Completion

ECP Engineering Change Proposal
ERB Engineering Review Board

ETC Estimate to Complete

EVM Earned Value Management

EVMS Earned Value Management System



EVMSIG Earned Value Management System Interpretation Guide

FAR Federal Acquisition Regulation

GUI Graphical User Interface

HW Hardware

IBR Initial Baseline Review IMP Integrated Master Plan

IMS Integrated Master Schedule

IPMR Integrated Program Management Report

IPT Integrated Product Team

MR Management Reserve

OFFP Office of Federal Procurement Policy

OMB Office of Management and Budget

PARCA Performance Assessments and Root Cause Analyses

PBA Performance Based Acquisition

PC Percent Complete

PCO Procurement Contracting Officer

PMB Performance Measurement Baseline

PO Product Owner

POP Period of Performance

PP Planning Package

PWS Performance Work Statement

QBD Quantifiable Backup Data SAFe® Scaled Agile Framework®

SLPP Summary Level Planning Package

SOO Statement of Objectives

SOW Statement of Work

SP Story Points

SPI Schedule Performance Index

STD Standard SW Software

TAB Total Allocated Budget
UB Undistributed Budget

WBS Work Breakdown Structure

WP Work Package



1 Introduction: EVM for Agile Programs

The growing importance of quickly and affordably delivering software intensive systems requires programs to swiftly react to changing demands of the operational environment and has led to an increased focus on capability-based planning and iterative product development. Capability-based planning and execution focuses on delivering the highest priority system Features to the stakeholders as quickly and affordably as possible. To meet this demand, Program Managers need a planning and execution method that can quickly and efficiently react to changes across all levels of the program.

Agile has emerged as the leading industry software development methodology, and has seen growing adoption across the DoD and other federal agencies. Agile implements the needed method by focusing on small, frequent capability releases, working software through demonstration of capabilities, responding rapidly to changes in operations, technology, and budgets, and actively involving users throughout development to ensure high operational value.¹

These emerging needs across program levels require continual prioritization, development and delivery of major system capabilities to address the requirements needed to meet emerging operational demands. Changes at the detailed program level involve continual adjustment of implementation processes and technical approaches to meet cost, schedule and quality requirements. Agile development techniques prove to be effective in meeting these demands.

The demand for responsiveness and efficiency extends to all aspects of system development and delivery, starting with negotiation of the contract, applicable Contract Data Requirements Lists (CDRLs), and effective implementation of Earned Value Management (EVM). The EVM system must support these changing demands while enabling cost and schedule performance measurement against the Performance Measurement Baseline (PMB). This need creates challenges to applying EVM to Agile development programs. The intent of this Guide is to address these challenges.

Agile development methods provide a disciplined process for defining work and tracking progress of this work against planned cost and schedule. Integrating Agile performance data with the EVM system provides a vertical integrated view of cost, schedule, and scope, from development activities to program performance measures.

This Guide discusses practices drawn from lessons learned by multiple aerospace and defense firms and their software development activities. The content in the guide is organized into the following sections and appendices outlined in the table below.

Ag	ile Guide Section	Description	
2.	Agile Program Planning	Overview of the Agile planning process and levels. Includes an illustration of the Agile planning levels and their relationship to EVM processes.	
3.	Agile EVM Performance Measurement Baseline (PMB)	Discusses recommended approach for the Work Breakdown Structure (WBS), Integrated Master Plan (IMP), and Integrated Master Schedule (IMS) for Agile programs. Also discusses freeze period considerations.	
4.	Structures for Performance Metrics	Discusses best practices to plan and then measure work package earned value performance using Agile progress	

¹ Defense Agile Acquisition Guide, Pete Modigliani and Su Chang, Mitre Corporation, March 2014



	measures. Also discusses using Agile metrics to forecast the estimate to complete.	
5. Managing Baseline Change on Agile Programs	Discusses best practices to manage baseline changes on Agile development programs also using EVM. Provides example baseline and forecast change scenarios to illustrate recommended approaches.	
6. Contracting for Agile and EVM	Discusses contracting best practices when Agile and EVM apply.	
Appendix A – EVM/Agile Data Dictionary	Provides a cross reference between EVM and Agile terms.	
Appendix B – Examples of Agile EVMS Progress Tracking Charts	Illustrations of charts.	
Appendix C – References	A list of Agile and EVM references for more information about the topics in this guide.	
Appendix D – Product Roadmap, Release Planning, and Rolling Wave Planning Products	Elaborates on the Product Planning (Section 2.1), Release Planning (Section 2.2), and Integrated Master Schedule (Section 3.3) discussions.	
Appendix E – IBR Considerations	Provides a framework for conducting an Integrated Baseline Review on an Agile program.	
Appendix F – Agile/EV Guide Contributors	Acknowledgements	



2 Agile Program Planning

Work planning in Agile development is driven by prioritization of business value defined by the customer. This planning process focuses on the value of the functionality or capabilities needed by the customer, in the order defined in the Product Roadmap. This value is delivered through the iterative and incremental decomposition of the work of the product's functionality. Epics or Capabilities, hereafter known as Epics/Capabilities, contain product Features decomposed into User Stories.

Agile Planning is performed by the entire development Team using the needed Epics/Capabilities, Features and Stories. Therefore, planning is product based, and done through iterative and incremental decomposition of Capabilities/Epics and subsequently Features into smaller components of product functionality.

2.1 Product Planning

Product Planning produces a Product Roadmap for the time-phased product delivery plan. This plan is the technical basis of the Earned Value Management Performance Measurement Baseline (PMB). Every <u>Scrum</u> team (development team) has a <u>Product Owner</u> (PO), who is responsible for managing the product backlog, representing the customer's value. In programs with multiple Teams, there may also be a chief PO that coordinates across program POs and their teams.

The Product Roadmap is a top level planning activity that can precede or inform development activities for the IMP, IMS, and PMB. During Product Planning, the PO and customer representative reference contractual and product performance requirements to specify and prioritize the set of system capabilities, or Epics/Capabilities, needed to deliver the contractually required system. Epics/Capabilities are then assigned to one or more Cadence Releases, thus forming the Product Roadmap. See Appendix D for more detail on Product Roadmap development.

Product Planning starting with Contract Award establishes the Cadence Release cycle, Product Roadmap, and Product Backlog. Product planning is performed throughout the life of the program to refine and update the Product Backlog. Typically, the PO, with Customer representatives, is responsible for managing the product planning activities. Program leadership assigns the PO who may also fill the role of a Control Account Manager (CAM). The Product Backlog is the master list of all functionality at the Epic and Feature level that is desired in the product and any other elements needed to produce the product, even if not in the final product. Product Backlog is prioritized from most to least important by the PO and Stakeholders. All items which are added to the Product Backlog should also include a cost estimate and a mapping to the SOW. Cost estimates may be developed by the PO/CAM using Epic/Feature size and productivity estimates. The Product Roadmap may precede, inform, or supplant the development of an IMP, and informs the top level plan of the IMS.

The CAM(s) use size and productivity estimates from Product Planning along with the staffing plan to establish the time-phased budgets that comprise the initial performance measurement baseline. Product Planning defines the CAs and Planning Packages and their networking at a high level; during Release Planning, the Planning Packages for that release are decomposed into Work Packages. Ongoing customer involvement, regular demonstrations of Capability, and granular Agile Quantifiable Backup Data (QBD) or other supplemental information reference this baseline and define progress; to learn more about the assumptions and approach to managing change of a Baseline on an Agile program, see Section 5, Managing Baseline Change on Agile



Programs. Section 5 also addresses where planned work is not completed within a planned release.

2.2 Release Planning

Release Planning is a process in which the team periodically maps the Product Backlog with its Epics/Capabilities to Features and candidate <u>Stories</u> that are to be delivered in a Sprint. Assigning the Stories to a Sprint, based on Customer priority, defines what the product must do and when the functionality will be delivered within a Release. The Product Backlog and Product Roadmap satisfying required product functionality are inputs to the Release Plan. This is a process similar to creating an Integrated Master Schedule (IMS) from an Integrated Master Plan (IMP). It is within Release Planning and as part of the Integrated Master Schedule planning that Features are assigned to Work Packages and Planning Packages.

Each Cadence Release Planning cycle should be chosen to coincide with Rolling Wave planning used in an EVM program as they are similar activities². Prior to each Cadence Release or Rolling Wave planning cycle, the PO (or chief PO on large-scale Agile programs) conducts Release Planning to develop the Cadenced Release plan. The Cadence Release plan is the set of Features that have been refined from Epics/Capabilities on the Product Roadmap and have been selected to be implemented within the Cadence Release. The Cadence Release duration is expressed as a number of Sprints, aligning with the start of the first Sprint in the Release and the end of the last Sprint in the Release. Cadence Release Planning is completed prior to the start of each Cadence Release cycle; the Rolling Wave planning cycle is adjusted to be completed synchronously with each Cadence Release.

Prior to the Release Planning meeting, the person with content authority, e.g. chief PO or PO, communicates the next highest priority build capabilities for the upcoming Cadence Release. The POs decompose build Epics/Capabilities into a set of Features that will implement the requested build capabilities.

Depending on program scale, the chief PO or PO facilitates the Release Planning meeting. During this meeting, each Feature is reviewed in order of priority and a set of Features for the Release is chosen based on Feature priority, Feature size, productivity, and available staff. On large-scale programs with multiple Scrum teams, the Release Planning meeting includes coordination of Feature planning among the various POs to achieve a release plan that supports the required product deliveries and overall goals of the program.

The CAM(s) use the output of Release Planning to implement the plan. During Release Planning, Work Packages specify scope via the Features selected at Release Planning. The CAM, working in collaboration with PO(s), creates the Work Packages. Work Packages may align with individual Features or with logical groups of related Features. There may be one or more Features associated with a Work Package within a Control Account (CA). The budget for the Work Package is determined by the estimated effort to complete the work scope in terms of hours and resources.

Release Planning is the activity most closely related to developing the Integrated Master Schedule, and subsequent Rolling Wave planning represented in the IMS.

² The Agile and Earned Value Management: A Program Manager's Desk Guide, OUSD AT&L (PARCA), 03 March 2016, notes the equivalency of Cadence Release and rolling wave planning.



2.3 Sprint Planning

Sprint Planning is collaboration between the Scrum Team and the Product Owner to determine what Features and Stories will be developed in the coming Sprint. The Scrum Master ensures that the Sprint Planning event takes place and that attendees understand the purpose of the planning session. Sprint Planning is the process whereby Scrum teams commit to the completion of specific Stories within the current timeboxed (fixed time period) Sprint and confirms the criteria for work completion.

Features selected from the planning process are decomposed into Stories in preparation for Sprint Execution. These Stories are prioritized by the Product Owner and the Agile Team. The Sprint Planning process is completed before any work starts on the Sprint. During this process, Stories are sized and prioritized for implementation during the Sprint. The Scrum team's list of Stories from that Sprint are placed on the Sprint Backlog. The Scrum Master is responsible for facilitating Sprint Planning.

During the Sprint, as Stories are completed, progress is determined by the completion status of the planned number and size of Stories for the Feature assigned to that Work Package. The results of Sprint Planning in terms of the number and size of Stories planned for the Sprint, and therefore completed versus total planned Story Points in the Sprint, is reflected in the IMS through the QBD for the Stories and Feature. Sprint Planning connects to the earned value process by finalizing the specific Stories to be implemented in the Sprint that will contribute to completion of the corresponding Feature.

2.4 Daily Planning - Scrum Standup

During the Scrum standup meeting, the Team reviews development activities in the Sprint for alignment with the Sprint Plan to confirm progress of the Team's commitment to the Sprint goals.

- 1. During the daily Scrum each team member reports: What they did the previous day.
- 2. What they plan to do today.
- 3. Roadblocks that are impeding their progress.

Product completion status is reviewed on a daily basis and updated to provide program performance measurement based on the number of Story Points associated with completed Stories compared to the planned Story Points for the Sprint.

The tiered Agile planning levels are shown in Table 2-1. The hierarchy of the Planning Artifacts is described in more detail in Section 3.2. The Work Breakdown Structure, used for Agile programs, is described in more detail in section 3.1.



Agile Planning Levels Related to EVM Processes

Planning Level	Planning Frequency	Planning Horizon	Planning Precision	Planning Artifact	EVM Processes
Product Planning	Project startup; updates throughout the project	Project Duration	Capabilities Releases	Product Backlog; Prod Roadmap, Minimal Viable Product (MVP)	IMP planning of Epics/ Capabilities to Releases (Cadency and Capability).
Release Planning	Each Cadence Release	Cadence Release	Feature /Stories	Product Backlog Updates Release Plan	IMS planning of Features to Work & Planning Packages Networking them to Capabilities and Releases.
Sprint Planning	Each sprint	Weeks	Stories/Tasks	Sprint Backlog	Defining measure of effort and duration for Work and Planning Packages based or Release Sprint Story alignment to Features.
Daily Planning	Daily	Day	Tasks	Updated Sprint Backlog	Update story status in order to determine EV for each Work Package

Table 2-1: Agile planning levels and their relationship to EVM processes. Sprint and daily planning contribute to QBD that supports EVM reporting at higher levels.



3 Agile EVM Performance Measurement Baseline (PMB)

3.1 The Work Breakdown Structure (WBS)

The Work Breakdown Structure (WBS) defines the program in terms of hierarchically-related, product-oriented elements. The WBS is a product-oriented family tree (composed of hardware, software, services, data, and facilities) that displays and defines the product to be developed during the acquisition. [3] The WBS represents all scope and work being performed on a program, both level of effort (such as program management) and discrete deliverables.

For programs using Agile methodologies, the WBS should be the basis for the Product Backlog. This structure focuses on completed products that provide measurable customer value implemented in Epics and Capabilities. The Agile development Sprints and Cadence Releases, with resulting Features and Stories that deliver products, are the basis for the Performance Measurement Baseline. However, this level of detail should not appear in the contract WBS, since these items emerge in the normal work processes of Agile.

Therefore, it is key for successful Agile EVM application to establish a product based WBS. MIL-STD-881 provides product-based WBS templates for a variety of systems, which can be applied to an Agile Epics/Capabilities-based structure. While these terms of product hierarchy are fully defined in Appendix A, the EVM/Agile Data Dictionary, Figure 3-1 illustrates the two separate hierarchies used in Agile, for Product, applicable to WBS, and for Time. Separate Product and Time hierarchies allow work to be planned by periodically assigning appropriately-sized products into selected Releases or Sprints.

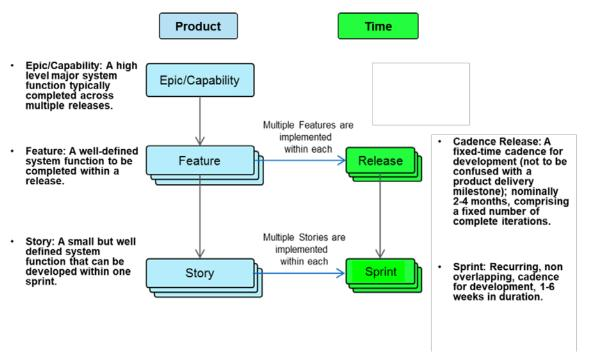


Figure 3-1: Hierarchy of Agile Products and Agile Timeboxed Elements and Relationships illustrates the two hierarchies in Agile: for Product, based on WBS, and for Time, the basis for PMB.

The WBS defines Epics/Capabilities or Products at the highest summary levels; these are later decomposed into Features and ultimately to Stories. The program contract period of

³ MIL-STD-881-C



performance is broken down into "Cadence Releases", which in Agile are strictly timeboxed or calendar-driven, and further broken down into predetermined timeboxed, fixed cadence Sprints of typically 2 weeks (1 to 6 week Sprint durations have also been seen), selected to best work for the program and company. Note that "Sprint" is often used synonymously with "Iteration"; since "Sprint" is a commonly used term beyond a single Agile method such as Scrum, "Sprint" will be used here for the 1-6 week timeboxed cadence.

See Figure 3-2, which illustrates a typical, not mandatory, EVMS to Agile Hierarchy alignment. The figure illustrates that traceability between the EVMS and Agile hierarchies is defined and maintained throughout the program, aligning Scope and Budget via assigning sized Agile Products to CA, WP and PP within the EVMS. Sizing of Agile Products is based on complexity of effort, and is calibrated to equate to resources planned for each product. See Section 5 for more detail and an illustration of how scope/budget alignment is maintained within both hierarchies.

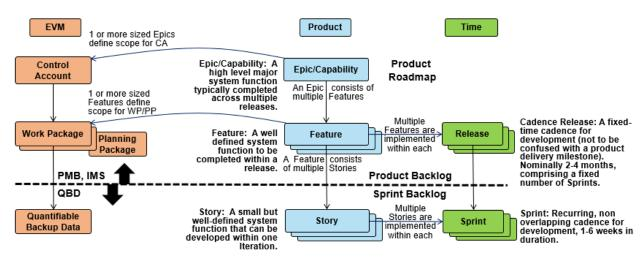


Figure 3-2: Typical alignment of EVMS to the Agile Hierarchy, however, depending on program size and system description, other alignments have been observed in industry also. Note that traceability both within and between each hierarchy has been defined at program start at the CA/Epic/Capability and WP/PP levels, and for more detailed levels, at successive Cadence Release Planning/Rolling Wave Planning and Sprint Planning activities. What is most important, as illustrated by the black dashed line, is that there is a clear line established above which earned value is maintained, and below which Agile methods are preserved that provide Quantifiable Backup Data to support appropriate baseline change management.

While there is no single standard template for a WBS, MIL-STD-881 is a common reference used in DoD systems and automated information systems. The WBS outlined in MIL-STD-881 Appendix K is selected to create a template that illustrates the application of Agile development techniques. MIL-STD-881 allows considerable tailoring for specific programs.

There are options for what defines the Agile product beyond the necessary Epics/Capabilities, as described in Table 3-1 for a software product (e.g. Automated Information System). Table 3-1 does not attempt to provide a comprehensive picture of the WBS, but instead focuses on the core Agile software products.



WBS	Task Name	Notes
1	Automated Information System (AIS)	
1.1	Automated Information System Prime Mission Product Release/Increment X	Multiple elements at this level would be appropriate if the customer views major deliveries as independent products and desires a WBS organized around them (e.g., the deliveries are viewed as separate projects). The key point is that elements at this level have no relationship with the Agile cadence "release".
1.1.1	Custom Applications SW 1n	
1.1.1.2	Subsystem SW CSCI 1n	Appropriate if Computer Software Configuration Items (CSCIs) are viewed as key products (with Epics/Capabilities contained within them); may be at L4 or not present at all (as explained below)
1.1.1.2 or	Agile	Would occur at Level 4 or 5.
1.1.1.2.1 Epic/Capability 1n		When Epics/Capabilities are the primary organizing method for products then these could be at L4 (preferred). Alternatively, Epics/Capabilities could be viewed as products within CSCIs.
		Epics/Capabilities are often preferred over CSCIs in the WBS, as Epics/Capabilities are organized around system functionality (value add, end user products) while CSCIs are organized around the internal architectural structure of the system, which doesn't necessarily align directly with usable functionality and customer value.

Table 3-1: Example WBS, indicating WBS Number, Task Name, and comments on how best to apply in an Agile EVM program.

Products described by Features and Stories below the Epics/Capabilities will be described in later sections in the context of the IMS and performance management.

Another example WBS shown in Table 3-2, derived from MIL-STD-881 Appendix B on Electronic Systems, indicates how Agile is incorporated into a program involving both software and hardware development. Again, Table 3-2 does not attempt to provide a comprehensive picture of the WBS; instead it focuses on the core Agile developed products.



WBS	Task Name	Notes	
1.0	Avionics System		
1.1	Prime Mission Product		
1.1.1 (L3) and/or	Product 1n	For products that are hardware only or hardware and software combined as the key deliverables	
1.1.1 (L3)	Software Product 1 n	For software applications that are viewed as key products/deliverables	
1.1.1.X (L4) and	Agile Epic/Capability 1 n	When Epics/Capabilities are the primary organizing method for products then these could be at L4. Epics/Capabilities are often preferred over CSCIs/Subsystems in the WBS, as Epics/Capabilities are organized around system functionality (value add, end user products) while CSCIs/Subsystems are organized around the internal architectural structure of the system, which doesn't necessarily align directly with usable functionality and customer value. Each Capability L4 WBS Includes all systems, and development and integration of each Capability on its own.	
1.1.1.Y (L4)	Agile Epic/Capability Systems, Integration and Test	Includes all systems, integration and test activities (in a host environment) associated with PMP Software product (L4). Also includes DO-178/CSCI requirements based testing activities not completed within each Capability defined in 1.1.1.x. (Note: WBS not needed if all effort covered within each 1.1.1.x, or in 1.1.Z (PMP Integration Assembly, Test and Checkout)).	
1.1.Z (L3)		PMP integration assembly, test and checkout (e.g. includes system/ARP-4754 verification) of all Products	

Table 3-2: Example WBS, indicating WBS Number, Task Name, and comments on how best to apply in an Agile EVM program.

3.2 Integrated Master Plan (IMP)

The Integrated Master Plan (IMP) and Integrated Master Schedule (IMS) are fundamental management tools that are critical to performing effective planning, scheduling and execution of work efforts. The approach to both IMP and IMS may require attention when executing a contract with both Agile and EVM practices and should be considered for tailoring to the project scope document identified in the solicitation. The IMP precedes the IMS and draws from the product-oriented WBS, Statement of Work, Statement of Objectives, and Concept of Operations. In Agile the IMP Program Events can describe Epics/Capabilities of the product defined in these documents. Program Events can include major customer milestones, Capability Releases, and other customer deliveries.

This is a similar paradigm to the IMP described "Integrated Master Plan and Integrated Master



Schedule Preparation and Use Guide" ^[4], which is not specific to a development methodology. The IMP is an event-based plan consisting of a hierarchy of program events, with each event being supported by specific accomplishments, and each accomplishment associated with specific criteria to be satisfied for its completion.

The IMP may be initially developed in conjunction with an Agile Roadmap or the Product Backlog planning activity. The IMP reflects all the major customer milestones and deliveries, showing the order of the capabilities produced by the program. The Product Roadmap and Release Planning is the basis of the Definition of Done (DOD). The DOD equates to IMP's Significant Accomplishments and Accomplishment Criteria, for each Epic/Capability and their Features. Figure 3-3, Agile Product and Time Hierarchies, is an example graphic illustrating how the IMP, EVMS, and Agile elements are vertically and horizontally traceable in a single framework integrating Agile and Earned Value Management.

IMP events that are compatible with Agile programs include planned customer deliveries aligned to customer milestones. Initial delivery of completed work products, and later deliveries, are aligned with key mission milestones. For example, if building a space vehicle system, the control system events include deliveries to support launch, Initial Operational Capability (IOC), and Full Operational Capability (FOC). The IMP events may also include customer demonstration events, e.g., formal demos of an initial flight demonstration.

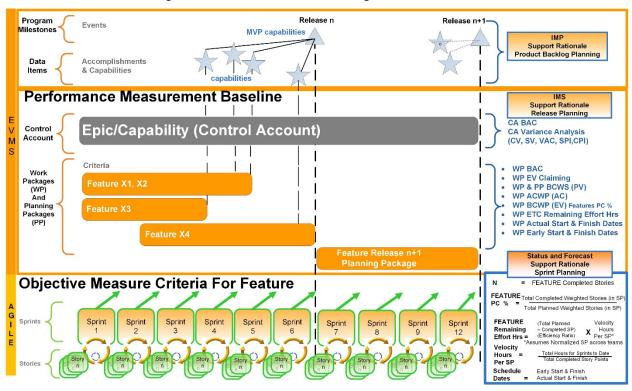


Figure 3-3: Agile Product and Time Hierarchies. IMP events are equivalent to Customer Releases, with Significant Accomplishments and Accomplishment Criteria representing delivered capabilities delivered in Work Packages where Features are implemented.

3.2.1 Agile Events Identified within an IMP

While the FAR may not require something specifically known as a "Critical Design Review" there are other governing DoD Systems Engineering policy instructions that do require specific

⁴ Integrated Master Plan and Integrated Master Schedule Preparation and Use Guide, October 2005, OUSD(AT&L)



reviews to assess the maturity of a system (Reference DoDI 5000.02, Operation of the Defense Acquisition System, Enclosure 3, Sec. 7.). These references define a Software Development Life Cycle (SDLC) that currently suggests milestones and each of those milestones has a purpose.

An Agile software development contract must consider the purpose of the activities and milestones in the current SDLC model and coordinate with your customer to adjust them according to the Agile activities and milestones relative to the product being developed. For example, if the program or contract will do Release Planning, identify if it represents an IMP event or accomplishment that needs to be tracked. Focusing on the Agile approach with appropriate insight into an accomplishment will enable for teams to identify relevant milestones for elevation. Ensure the comprehensive technical approach is reflected in the IMP.

The IMP hierarchy outlines what will be done to demonstrate the completion of the program including:

- <u>Define Event</u>: Logical or product maturity points, consider representing an historical single event by a block of time in the schedule to iterate on maturing the system for a particular demonstration of the evolving architecture ("a CDR season").
- <u>Define Accomplishment</u>: Logical component of the event or product, which demonstrates what specific items will comprise the specific "event".
- <u>Define Criteria</u>: Logical smaller segments of effort demonstrating how specific accomplishments will be completed.

If the entire contract is for software development and related functions only, it may be possible to remove the IMP as a CDRL and replace it with the Product Increment Roadmap, assuming that the roadmap represents the comprehensive technical approach.

3.2.2 Agile Project Nuances for IMP Application

Specific project scope relative to the government's broader programmatic effort may need to be considered in the IMP. Items for consideration include:

- Is there a formal IMP requirement that the government is tracking? Which piece of the
 larger effort is your contract supporting? Review the SOO for IMP structure and content
 requirement. Coordinate with government counterparts to understand how each piece
 fits. The recommendation is to utilize the IMP concepts in a logical way to support
 reporting insight.
- For systems to be deployed, DoDI 5000.02 requires multiple gates leading to the final Full Deployment Decision (FDD). Understand where your program is within the system development lifecycle for DoD efforts and negotiate with your customer the appropriate events and corresponding accomplishments needed in order for the deployment decision to be made.
- The Product Increment Roadmap is part of the IMP, but, not necessarily the entire IMP, as the entire IMP / IMS represents all scope, even non-development scope, from contract award to contract completion. If you are attempting to elevate or substitute a project IMP with a Product Increment Roadmap, you will need to review and ensure that appropriate scope coverage, across all areas, exists and allows for effective visibility into the required events and accomplishments.



3.3 Integrated Master Schedule (IMS)

Epics/Capabilities are decomposed into Feature and Story entities. An Epic/Capability delivers one or more Features and a Feature delivers one or more Stories. On larger programs, one or more "sub-Epics" may exist between Epics and Features to manage the product decomposition to usable sizes, hence the chosen term in this Guide of Epic/Capability. Features are sized to fit within Agile Cadence Releases and represent significant pieces of the delivered product. Features should be the lowest level of an IMS, provided that there are no logic dependencies necessary for management control at a lower level. If there is a need to track a subordinate level of detail, then the Feature scope must be defined at a lower level of detail so that the desired level of tracking and IMS logic is supported. Stories serve as the implementation details of the Feature and are more efficiently maintained by Scrum teams outside the IMS in an Agile development tool.

At program start, an initial Product Roadmap with work product functionality will be created showing a plan for Epic/Capability and Feature development across the Cadence Releases, considering architectural and product dependencies as well as customer milestones. The IMS content, Features and their associated start/end dates and dependencies, will be finalized through Rolling Wave planning, prior to the start of the execution of the associated Cadence Release. Figure 3-4 shows a Rolling Wave Planning process in the IMS with Cadence Release 1 planned, while the content for the next Cadence Releases still contained in Planning Packages remains to be refined in subsequent Rolling Waves.

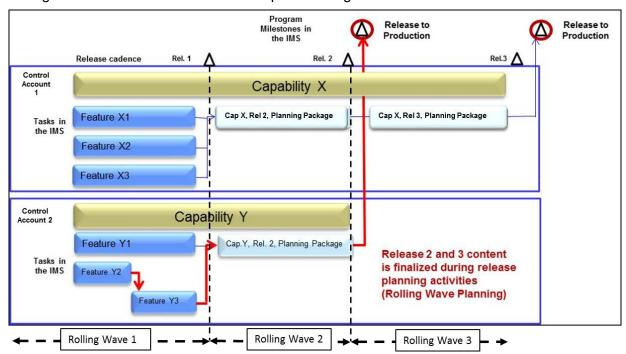


Figure 3-4: Illustration of Rolling Wave Planning in an IMS

Stories implement the Features in the IMS. Stories are assigned to Sprints in the Agile management tool and are vertically traceable to Features in the IMS through coding fields like WBS, Control Account Number, and Work Package Number. This traceability provides the needed visibility to Program Management from the BCWS to *objectively assess accomplishments at the work performance level* in accordance with EIA-748-C, Page 1.



Features may be longer in duration compared to programs not using the Agile methodology; this is suitable if the task reflects the work, possesses accurate network logic, and is backed up by Agile-based QBD. Completion of each Story's scope of effort is the recommended method for assessing credit, taken against its related Feature completion by dividing total completed Stories by total planned Stories' weighted values for that Feature. Specifically, full credit is taken upon Story completion (100%) to mark progress towards Feature completion. Other methods for claiming progress of completed scope of effort are outlined in Section 4.3.

Example IMS tasks and subtasks are shown in Figure 3-5 below. These correspond to CAs and Work Packages. Work Packages align with a single Feature or group of related Features. Figure 3-5, an example of an IMS subset, is based on the example WBS in Table 3-1. It shows part of a program with Cadence Releases of 85 working days. Two Epic/Capabilities are developed, each requiring three Features that would each trace to a Work Package, plus Planning Packages assigned to future Cadence Releases. The Cadence Release milestone is a fixed date as it is timeboxed, and has no defined dependencies with the product IMS tasks.

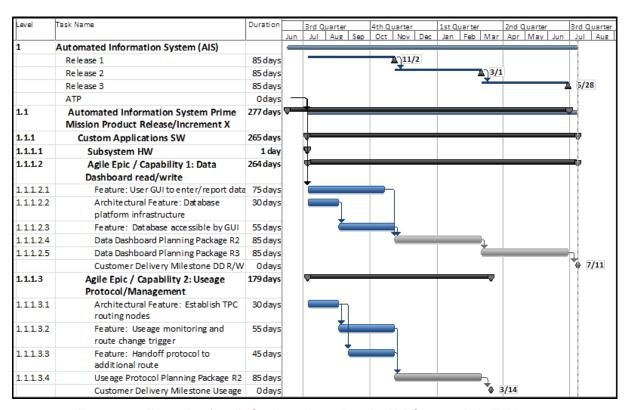


Figure 3-5: Example of an IMS subset, based on the WBS example in Table 3-1.

IMS considerations drawing from the IMS example in Figure 5:

Networking between Work Packages shows dependencies across product Features. In Figure 3-5, the Architectural Feature of level 1.1.1.2.2 for a *Database platform infrastructure* must complete before the Feature of *Database accessible by GUI*, level 1.1.1.2.3, can be started. Other dependencies include test equipment, power supplies, hardware, or simulation software, as well as dependencies between the to-be-developed products. The cross-functional Agile teams should minimize dependencies/handoffs between teams based on disciplines (e.g., systems engineering, development, and test).



To the extent that product level dependencies still exist, they must be modeled in the IMS to establish a critical path.

- The IMS is baselined prior to any work for the Cadence Release content being started.
 Release Planning in the IMS defines where the IMS is synced with the Agile plan, prior to execution of the work.
- IMS progress is informed by Agile progress tracking reports through burn-up or burndown reports. See Section 4, Metrics for more details.
- In the IMS, work or planning package tasks can span the duration of a Release given no significant inter-CAM handoffs or major Feature-to-Feature dependencies will be modelled.

3.4 Freeze Period Considerations

To avoid any misinterpretation of the DoD EVMSIG with respect to the freeze period, the freeze period should be adjusted, through formal changes to a company's System Description or other supplementary guidance, to be short enough that it accommodates the Agile planning cycle. However, while a contractor's System Description is in the process of being updated to incorporate Agile adaptation for freeze period, the contractor program should document the Agile process used in the interim along with the plan for updating the System Description.

A key point is that planning, including detail planning of planning packages, completes prior to the start of work for any of the products in the upcoming Cadence Release. The customer should be highly integrated into the Release Planning process, with ample opportunity to provide input on the plan if there are concerns.

For Performance Assessments and Root Cause Analyses (PARCA) guidance on this topic, please see Section 2.e of the Agile and Earned Value Management: A Program Manager's Desk Guide, OUSD AT&L (PARCA), 03 March 2016.



4 Structures for Performance Metrics

This section describes current best practices in industry in how to plan and then measure program earned value performance in Work Packages and CAs, using Agile progress measures.

4.1 Control Account Plan

Control Account (CA) scope corresponds to Epics/Capabilities and their Features of the system. The specific technical scope and schedule of each CA is based on the system Epic/Capability decomposition into Work Packages and Planning Packages containing the Features needed to deliver those Epics/Capabilities. The schedule for delivery of system functions results from the planned Release of working software, the span of control desired by program leadership, and other similar considerations. Thus, CA durations may vary from one to many Cadence Releases. However, it is recommended that CA scope correspond to a single Epic/Capability.

WPs are an element of control within CAs. The number, content, size, and duration of Work Packages needed in a CA will vary subject to internal management needs and organizational policies along with the size and complexity of the program. A work package is the point where work is planned, progress is measured, and earned value is assessed. It is recommended to align one Feature or at most a small set of logically related Features with a Work Package.

On Agile programs, the Work Package scope and budget corresponds to Features of the system. The budget for the Work Package is determined by the estimated effort to complete the work scope in terms of hours and resources. A single Work Package corresponds to one or more Features and the Period of Performance may span the Cadence Release duration or only a part of it. While a WP may contain multiple Features, each Feature should be entirely contained within a single WP. Whether a WP contains a single or multiple Features, there should be a logical relationship between Features and Epics/Capabilities and to Releases (either Capability or Cadence) with the program's WBS, Control Account and Work Package structure. As an example, Figure 3-5's IMS shows two Agile CAs – 1.1.1.2 and 1.1.1.3. The 1.1.1.2 CA, *Data Dashboard read/write*, contains Work Packages that each align to a Feature, such as 1.1.1.2.1, *User Graphical User Interface (GUI) to Enter/Report Data*. Epic/Capability milestones align to CAs as well, such as for CA 1.1.1.3, *Usage Protocol/Management*, a Customer Delivery Milestone is scheduled on March 14th.

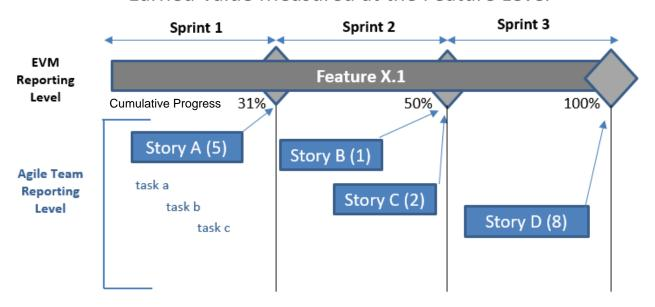
After initial planning, Work Packages are defined during program execution through a series of Rolling Wave or Cadence Release Planning cycles. The Cadence Release Planning period is a fixed duration determined in Product Planning at the start of the program, and each WP should be scheduled to fit within one Agile Cadence Release. For Features beyond the current Agile Cadence Release, the scope may be in Planning Packages, which will be refined during future Release Planning cycles.

4.2 Aligning Agile Progress Metrics with Earned Value Reporting Levels

Figure 4-1 and Figure 4-2 are examples of Agile progress reporting used to status the PMB in the Earned Value Management System. In Figure 4-1, the completion of Agile Stories, with attributed Story Points proportional to the effort, determines the completion status (Percent Complete (PC)) for a Feature, which is the lowest reporting level. The Story Points assigned therefore create a weighted Story Value for product completion status calculations.



Earned Value Measured at the Feature Level



Percent Complete (PC) for the feature at the end of each sprint, assuming stories are completed:

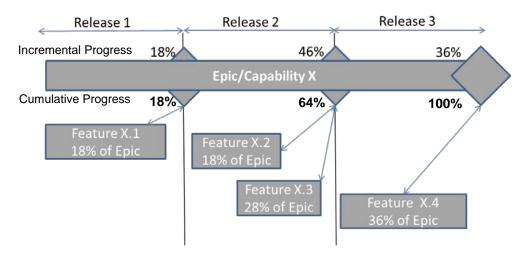
- At the end of sprint 1, feature PC = 31%
- At the end of sprint 2, feature PC = 50%
- At the end of sprint 3, feature PC = 100%

Figure 4-1: Example of Agile product completion status rolling up into EVM reporting at the Feature level. The Feature is planned to be developed over 3 Sprints, with percent complete at each Sprint calculated using the Feature's weighted Story values. The Agile Team is working on other Features not shown in this example; points indicate only part of their total workload.

Figure 4-2 shows measures of Percent Complete (PC) at the Capability level which are derived from Percent Complete at the Feature level using PC from the Feature level in Figure 4-1. Individual Feature Completion (PC) will still be determined based on completed Stories (like Figure 4-1); now the Feature PC is used in roll-up reporting to the higher-level item. One or more features are contained in a Work Package; therefore, the Epics/Capabilities, comprising Features, would logically align to CAs.



Earned Value Reflected at the Epic/Capability Level



Percent Complete (PC) for the epic/capability at the end of each release:

- At the end of release 1, epic PC = 18%
- At the end of release 2, epic PC = 64%
- At the end of release 3, epic PC = 100%

Figure 4-2: Example of a higher level of rollup of Agile product completion status to EVM reporting. Features with Work Package level earned value calculated using weighted Story Values roll up at each Cadence Release to weighted milestones based on Features completed within each Cadence Release.

4.3 Computing & Reporting Earned Value Performance

Using the earned value technique of Percent Complete (PC), Agile progress reports are based on weighted Stories completed divided by weighted Stories planned for the Sprint. This percent represents Percent Complete for the related Stories' Features, and is used in the calculation of Earned Value (BCWP) (EV). More information on normalizing Story Points, which happens during initial Release and Sprint Planning, is provided in Appendix C, Reference 6, where a four-step method is described to normalize different teams' estimated Story Points based on their commonly identified small Story which has been defined as equal to one Story Point. If a teams' Story Point estimates have not been normalized to a common reference during Release Planning activities, one cannot combine such QBD into a rolled-up progress report without a relative sizing calculation first to account for different team's estimation data.

One way progress can be calculated is to track Stories, their planned points, and their completion based on the Earned Value Technique chosen. Then report, at the multiple-Story Feature level, a PC that can then be translated into earned value in an EVM System based on PC inputs by Work Package/resource. See an example of this calculation of Feature level status by giving 100% weighted Story value credit when the Story is completed (shown below in Figure 4-3).

Another approach used to claim performance is to avoid underlying stories and elevate performance assessment to the Feature level. Doing so enables for the capture of progress against incremental steps within an agile process, workflow, or Kanban to provide fidelity for capturing progress against work in progress. This aligns performance reporting against



objective architectural elements and completion criteria and allows smaller Agile elements (stories, tasks, et. al.) to remain flexible.

Agile Tool ID	Task Description	Story Points	Story Weighting	Story Complete %	NWA %Claim
PMG-245	Story #1 Title	2	8.7%	100%	8.7%
PMG-246	Story #2 Title	5	21.7%	0%	0%
PGM-247	Story #3 Title	8	34.8%	100%	34.8%
PGM-248	Story #4 Title	5	21.7%	0%	0%
PGM-249	Story #5 Title	3	13.0%	0%	0%
	Total Story Points	23	100%		43.5%

Figure 4-3: Another example of how planned Story Points, or weighted Story Values, may be applied to create QBD to calculate earned value as a PC.

4.4 When Do You Take Credit for A Story?

When to take credit for a Story is dependent, of course, on its Definition of Done, however, it is also dependent on the chosen Earned Value Technique for a WP, such as PC or Percent Complete Weighted Milestones. Given those decisions and that Story value normalization has been established across Scrum teams during backlog planning, weighted Story values or estimated "ideal hours" effort for Stories can be translated into planned and then earned value and rolled up as QBD into an EV system entity such as a WP or CA (for definition of earned value techniques, see Appendix A, EVM Data Dictionary section).

In initial adoption of Agile, industry adopted several options on when one could take credit for completing a Story, such as 0/100, 50/50, and partial claiming. Since inception of this Guide however, industry has moved to the standardized use of 0/100 as the most objective measurement of credit for Story completion. Due to the binary nature of the corresponding Agile principle ("Working software is the primary measure of progress."), it is recommended that programs employ a 0/100 method, taking credit only when the Story is done, or meets the predetermined Definition of Done. See below for a summary of the 0/100 approach:

0/100: No credit is taken for a Story until completed (e.g., accepted by the PO), at which time full credit is taken.

- Pros This is easy and straight-forward and ensures that the claim is not taken until the
 Definition of Done and Acceptance Criteria are met. Encourages finer resolution of
 Stories so that multiple Stories are completed per Sprint, providing more accurate QBD
 to justify earned value numbers.
- Cons If work does not get done, the claims may be low causing an artificially low Schedule Performance Index (SPI) or Cost Performance Indicator (CPI). The impact of this depends on the size of the Stories and the number of Stories that are in this state. There are likely to be open Stories that are not able to be claimed but have actuals recorded, hence causing a lower Budgeted Cost for Work Performed (BCWP) since there is no credit for incomplete work. Shorter-duration Stories are necessary to achieve a granularity for accurate SPI/CPI reporting within financial business rhythms. Story granularity ideally allows at least several Stories to begin and complete within each Sprint so that progress is visible throughout the Sprint rather than just at its conclusion, allowing course corrections as a team works the Sprint assigned Stories.



4.5 Feature Cost/Risk to be Considered When Establishing Baseline

In Agile development, as well as in any product development, there are always uncertainties. It is recommended that these be considered when sizing the Features and establishing a Work Package cost/schedule baseline for that Feature. For identified risks, Stories should be planned as risk mitigation activities. For unknown risks, as usual in any earned value managed program, Management Reserve can be held at a higher level for use when in-scope unanticipated work is discovered and new Stories must be added to complete a product.

4.6 Variance from the Baseline: Examples with Agile EVM

Variance is a natural consequence of developing complex products and there are cases where the scope achieved took more or less effort than planned. The examples below show how cost and schedule variances could be observed on an Agile program.

Assume that there is a plan to complete a Feature, with planned labor of 400 hours in the associated work. The Feature consists of ten Stories of 2 points weighted Story Value, which translates to estimate weighted value of 40 hours per Story. During the first Sprint, the team plans to complete 4 Stories. This equates to an estimate of 160 hours of labor (8/20 * 400 hours). The following are examples of possible variances after a Sprint:

- Consider the case where a team completes the planned amount of work in a Sprint for the Feature, but took 200 hours rather than the expected 160 hours to complete it. This could result in a cost variance at the Work Package level if the remaining six Stories complete as planned.
- A schedule variance could appear at the Work Package level if the team completed 3 of 4 planned Stories (6 of their planned 8 Story Points) using the hours associated with those Stories, 120 hours, with the remaining Story allocated to a later Sprint.
- During a Sprint, a team discovers a new 2-point Story is necessary to complete a
 planned Feature, and they decide to add that to the current Sprint. In this case, the extra
 Story is completed as part of the originally planned 160 labor hours; there is no variance
 to report into the Work Package: all planned work was completed as planned and on
 budget, 5 Stories of 10 points in 160 hours.
- During a Sprint, a team discovers a new 2-point Story is necessary to complete a
 planned Feature, and they decide to add that to the current Sprint. In this case, the extra
 Story is completed along with the original 4 using 200 total labor hours rather than the
 planned 160 labor hours. This could result in a cost variance at the Work Package level.
- During a Sprint, a team discovers a new 2-point Story is necessary to complete a
 planned Feature, and that new Story goes into the Backlog for a future Sprint
 assignment. The planned 4 Stories of 8 points are completed on schedule within
 planned hours; however, because of the additional Story in the Backlog, there could be a
 resultant cost and schedule variance at the Work Package level. It might be necessary
 to report a lower BCWP based on the added Story in the Story Point total.

In each of these cases an EVM variance could appear at the Work Package level based on QBD calculations for that Feature; in any case Feature performance can be both projected and managed using the Agile work flow.



4.7 How to Use Agile Metrics to Forecast ETC/EAC

The Agile methodology endorses use of Planning Packages. Agile does not advocate detailed planning all the way through to program end, which traditionally enables ETC/EAC forecasting. This avoidance of detailed longer-term planning is based on the principle that it is not possible to do accurately early on given limited data and the likelihood of customer-desired outcomes changing. Yet EAC forecasting is essential in EVM-managed, or any managed program.

For an Agile EVM managed program, a program's entire budget can be plotted out at a summary level via roadmap planning and top-level IMP/IMS. At the roadmap level, Epics/Capabilities and Features are estimated and allocated to Cadence Releases, and a baseline is established. At each Release Planning event, the Planning Package for the next Cadence Release will be detail planned by finalizing the assignment of Features to the Cadence Release and Work Packages that have been initially allocated to the roadmap Epic/Capability plan in the form of Work Packages in the first Cadence Release and Planning Packages in subsequent Cadence Releases.

In a large program where both Agile and EVM is in practice, Rolling Wave planning that typically occurred on a purely EVM program every 6 or 12 months can be replaced by this Rolling Wave planning at Cadence Release events. In this way, the strong planning rhythm offered by Agile enables Rolling Wave planning in traditional EVM to be taken to a new level of currency and accuracy, supported by Agile planning practices. [5]

Each Sprint, within a Cadence Release, includes work activities for product development. Work performance for deliverables completed in past Sprints and Cadence Releases can be used to generate an ETC and EAC. Using the relative size of completed work, compared to future work is known and actual cost and schedule performance against past work is known, predictions can readily be performed for that future work. Note that, as in traditional EVM, changes in estimated work made as the program progresses are not changes in work scope; scope remains the same as described in the program baseline.

The formulas in Appendix A include methods to calculate an estimate to complete and are illustrated below. The formulae express how to calculate progress via PC on a single Feature as weighted Story Values expressed in Story Points (SP) completed versus the total weighted Stories planned, then how to calculate remaining hours of effort for a Feature using planned and completed weighted Stories in SP and hours used per completed Story Point.

$$Feature\ Percent\ Complete = \frac{Total\ Completed\ Weighted\ Stories\ (in\ SP)}{Total\ Planned\ Weighted\ Stories\ (in\ SP)}$$

Feature Remaining Effort Hours

$$= (Total\ Planned\ SP - Total\ Completed\ SP) \times \frac{Total\ Hours\ for\ Sprints\ to\ Date}{Total\ Completed\ SP}$$

The latter equation, put more simply:

$$= (Total\ Planned\ SP - Completed\ SP) \times \frac{Total\ Hours\ to\ Date}{Total\ Completed\ SP}$$

Appendix B provides examples of Agile EVM progress tracking.

⁵ See Agile and Earned Value Management: A Program Manager's Desk Guide, OUSD AT&L (PARCA), 03 March 2016 Section 2.d for guidance on developing Rolling Waves.



5 Managing Baseline Change on Agile Programs

This speaks to industry best practices for managing baseline changes on Agile development programs also using Earned Value Management. These best practices represent a knowledge network of Earned Value and Agile practitioners promoting a consolidated view. The working group recognizes there are various policies, procedures, processes, and tools within industry and this guide recognizes variability can exist. The working group laid out a set of scenarios and associated guidance that are currently occurring within industry. We encourage continuous feedback, comments, ideas and suggestions to the working group to continue to promote best practices on this topic.

5.1 Baseline Change Parameters

Here are some baseline change scenarios using Agile development methodology which are also using Earned Value.

- Recognizing there are multiple Agile approaches, this section is based on Scaled Agile Framework® (SAFe®) concepts (See Appendix C, Reference 7), which is widely used in industry today.
- Recognizing that Agile development methodology is in use across a wide variety of programs and companies, this discussion is limited to contracts that would benefit from an EVMS; i.e., contracts that have some level of pre-defined goals or outcomes (requirements) tied to program events or milestones.
- Commercial programs developing product to take to market are not addressed.
- Level of Effort or staff augmentation contracts awarded in support of a government led initiative are not addressed.

5.2 Baseline Assumptions

There is Agile terminology and assumptions made in the establishment of a program Performance Measurement Baseline (PMB) for EVMS, used as the basis for the change scenarios in Section 5.3.

The program described here assumes an Agile implementation methodology that includes planning work within recurring timeboxed boundaries such as Sprints and Releases as described in Section 3.1.

- Agile Product Hierarchy (best practice example):
 - The Agile product hierarchy is made up of Epics that are decomposed into Features, which are sized to be scheduled to complete within a single release. Each Feature is further decomposed into Stories, which are sized to complete within one Sprint, as depicted in Section 3.1. Stories are developed and maintained below the level of the EVMS PMB.
- EV Hierarchy and definitions (best practice example):
 - CAs for this program are established at the Epic/Capability (product) level and may span many releases.
 - Work Packages for EVMS are created at the Feature Level. Feature Work Packages represent working product and have documented exit criteria (Definition of Done).



- Planning Packages represent working product associated with a future release.
- The Product Backlog documents the technical scope of each CA.
- All items listed on the Product Backlog include rough size complexity estimates (weighted Story Value in Story Points, ideal hours, T-Shirt size (relative sizing method for typically smaller Agile efforts, in S, M, L, XL etc.), other) that are refined over time as knowledge is gained.
- All Items listed on the Product Backlog are traceable to a Work Package or Planning Package in the PMB.
- A Release Roadmap is maintained that documents the prioritized Product Backlog.
 Epics and Features on the Product Backlog are mapped to specific releases as part of the Product Planning process.
 - Backlog grooming (refining) is a continuous and normal part of Agile management and it is possible that Future Epics and Features may be reprioritized and mapped to different releases based on discovery or user feedback.
- The program does Rolling Wave planning at Cadence Release points. Rolling wave planning occurs after the Release Planning Event. The current release is detail planned and decomposed into "Feature Work Packages" (for Section 5 scenarios assume that there is only one Feature for each Work Package). Budget for future releases remains in Planning Packages.

5.3 Baseline Change Scenarios

Baseline Change Scenarios			
	Scenario	PMB Action	Product Backlog Action
1.	The Work Package/Feature is not open and work has not started. It is determined the Feature is not needed for the current release. (Scenario 5-1 graphic included at end of Section 5.3.)	Baseline Change: Re-plan Work Package to future release. If the baseline start of the Feature is inside the program's "freeze period", appropriate control and notification mechanisms apply.	Feature and related Stories are returned to Product Backlog and mapped to future release.
2.	The Work Package/Feature is 30% complete, but did not complete by a formal delivery date. The delivery date is held as planned. The customer accepts the delivery without the Feature functionality.	In most cases, this is not a baseline change. Although the customer accepted the delivery, the original plan was not met. In this case the Feature remains open, showing a schedule variance until the work is completed.	The unfinished Feature's Stories are moved to the next release and planned in a Sprint. The WP identifier remains unchanged.



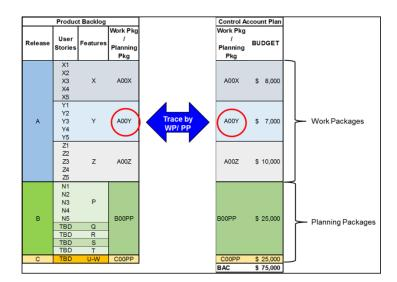
		Baseline Change Scenarios	
	Scenario	PMB Action	Product Backlog Action
3.	Features for the current Release are re-prioritized. A planned Feature is swapped with a different Feature from the Product Backlog of a similar size that was mapped to a future release. (This is unusual.)	Baseline Change: The swap is documented, even if the overall budget and baseline schedule dates do not change. IMS task descriptions and Feature Work Package descriptions/exit criteria are updated as necessary.	Features and related Stories are re-mapped to applicable WP and release PP. WP and PP identifiers are updated.
4.	The Contracting Officer (CO) issues a contract letter which removes the scope of an Epic/Capability (requirement). The change affects a Feature which is currently baselined in an open Work Package.	Baseline Change: The in-progress WP is closed by setting BCWS equal to BCWP. The entire unclaimed budget associated with the Capability is returned to Undistributed Budget (UB) until dispositioned by contract mod (descope).	The unfinished Stories, Features and Epic/Capability are removed from the Product Backlog.
5.	The exit criteria for Feature 1 Work Package are updated to add additional functionality (requirements) to that Feature. Stories are created to satisfy the additional requirements. The important consideration here is that the exit criteria of the Feature Work Package have changed.	Baseline Change: The scope of Feature 1 has increased. Budget must be added for that new scope. If this is the result of a customer desired enhancement (new scope) the budget will come from UB. If this is an un-planned in scope increase, the budget will come from Management Reserve (MR)	The exit criteria for Feature 1 are updated. Stories are created and added to the Product Backlog and mapped to Feature 1.

Scenario 5-1 Graphics: Example of a Change Modeled in the PMB and Product Backlog

In scenario 5-1, an unstarted baselined Feature Work Package is not needed for the current release and is rebaselined to a future release. The two figures below depict this scenario. Figure 5-1 shows the current CA baseline, and how it is modeled in the Product Backlog and in the Control Account Plan (CAP). To maintain traceability from the Backlog to the CAP, a common field (the Work Package/PP ID number) is found in both.



- The backlog includes a coding structure that traces to the CAP. (WP's and PP's)
- Budgets for Features are allocated based on complexity of the effort
- The Control Account BAC represents the planned cost for completing the product (EPIC)



The Product Backlog traces to the Control Account Plan

Figure 5-1: Product Backlog to Control Account Plan Traceability Example

In the Figure 5-2 below, Feature Y is rebaselined to a future release and the graphic shows how the change is modeled in the Product Backlog and the CAP. The Feature and associated Stories are moved to the next release in the Product Backlog, and the Feature Work Package in the CAP is rebaselined, moving the budget for Feature Y into the Release B time frame. This demonstrates the movement of scope and budget together

Control Account Plan **Product Backlog** Product Backlog Control Account Plan Work Pkg Work Pkg/ Work Pkg / User Work Pkg/ User Release Planning BUDGET Release BUDGET lanning Pkg Pkg Pkg X1 X1 X2 X2 AOOX AOOX ХЗ A00X 8,000 Х3 AOOX 8,000 Release A – Jan - Mar X4 X4 X5 Release A – Jan _I Mar Y1 **Z1** Y2 **Z2** Z3 A00Z A00Z **Y3** AOOY A00Y 7,000 Z 10,000 Y4 Z4 **Backlog and PMB reflect Feature A00Y Z1** Y1 movement from Release A to Release B Z2 Y2 Z3 A007 A007 10,000 7,000 **Z4** Y4 Y5 Release B – Apr - Jun N1 N1 N2 N3 N3 Release B – Apr - Jun N4 N4 BOOPP 25,000 BOOPP N5 N5 25,000 TBD Q TBD Q TBD TBD TBD TBD COOPP COOP COOP 25,000 75,000 BAC 75.000 * This graphic shows the effect of a schedule rebaseline. In most cases, Wk Pkg A00Y would not be rebaselined and would incur a schedule variance.

Feature "Y" (Wk Pkg A00Y) rebaselined* from Release A to Release B

Figure 5-2: Product Baseline to Control Account Plan, Changes Traced Example



5.4 Forecast Change Scenarios

	Forecast Change Scenarios				
	Scenario	PMB Action	Product Backlog Action		
1.	A Feature Work Package that spans 3 Sprints has started. The team determines that some of the Stories mapped to the Feature planned in the first Sprint will not be completed and moves those Stories to the second Sprint which still falls inside the baseline finish date of the Feature.	No change to Feature Work Package baseline budget or baseline schedule. Stories can be moved from Sprint to Sprint within the planned duration of the Feature Work Package without impacting the baseline.	The product Backlog is updated to move the Stories not completed in the first Sprint into the second Sprint.		
2.	A Feature Work Package that spans 3 Sprints has started. The team determines that some of the Stories mapped to the Feature planned in the first Sprint will not be completed and move those Stories to Sprint 4, which is beyond the baseline finish date of the Feature.	No change to Feature Work Package baseline budget or baseline schedule. The in-progress Feature IMS task shows a slip to the forecasted finish date. BCWP is only claimed for the Stories actually completed. BCWP compared to BCWS identifies a schedule variance. Reflect changes in IMS Forecast, EAC.	The Product Backlog is updated to move the Stories not completed in the first Sprint into the fourth Sprint		
3.	A Feature Work Package has started but will not be completed by a formal delivery date. Customer states that the functionality is needed for the formal delivery.	No change to Feature Work Package baseline budget or baseline schedule. The Feature is forecasted to slip beyond the delivery date. The IMS shows a late delivery. Critical Path (float) is impacted. Reflect changes in IMS Forecast, EAC.	The unfinished Stories are moved into the Sprint in the next release cycle where they are forecasted to be completed.		
4.	The PO and team determine a Story is deemed unnecessary for the accomplishment of the Feature due to an increased understanding of Feature exit criteria (requirements). <i>The Exit Criteria for the Feature has not changed.</i> The Feature WP is in progress. Feature QBD is the Stories mapped to the Feature.	No change to Feature Work Package baseline budget or baseline schedule. Feature QBD is updated to remove the Story. Removal of the Story from QBD may result in an increase in Feature WP percent complete since the percentage of unfinished effort has decreased. Reflect changes in IMS Forecast, EAC.	The Story is removed from the Product Backlog.		
5.	The PO and team determine a Story needs to be added for the accomplishment of the Feature due to an increased understanding of Feature exit criteria (requirements). <i>The Exit Criteria for the Feature has not changed.</i> The Feature WP is in progress. Feature QBD is	No change to Feature Work Package baseline budget or baseline schedule. Feature QBD is updated to add the Story. Adding the Story to the QBD may result in a decrease in Feature WP percent complete since the percentage of unfinished effort has increased.	The Story is added to the Product Backlog and mapped to the Feature. A Feature Work Package identifier is added.		



	the Stories mapped to the Feature.	Reflect changes in IMS Forecast, EAC.	
6.	After a Feature Work Package and the associated Stories are accepted and claimed 100% complete, a problem is found. The defect is defined as critical and accordingly must be corrected before the functionality can be released. A Defect Report (DR) is written.	a. If a stand-alone Work Package has already been established for critical DRs in the current release, the new DR is added to the QBD for that Work Package. b. If a separate work package for critical DRs has not been established, it may be appropriate in some cases to reduce BCWP on the Feature Work Package if the work is not truly completed. The Feature QBD percent complete and forecast finish date are adjusted accordingly. Reflect changes in IMS Forecast, EAC.	 a. The new DR Story is added to the product Backlog and mapped to the established DR Work Package. b. The DR Story is added to product Backlog and mapped to the Feature Work Package.
7.	Features mapped to future releases are reprioritized based on discovery and user feedback and mapped to other future releases. Budget for future releases is in a Planning Package.	No change to budget or baseline schedule. This is not a baseline change because this work has not been detail planned. This kind of re-prioritization is expected; however, the roadmap should be analyzed for potential bow-wave (work consistently moving 'to the right' without corresponding work moving forward) and related critical path impacts. If a bow-wave is apparent, a baseline change may be required to adjust the PP monthly budget spread. Reflect changes in IMS Forecast, EAC.	The product Backlog is updated and the Features are mapped to the resulting releases on the release roadmap.

Scenario 5-2 Forecast Change Scenarios

5.5 Agile/EV Recommendations

- The Contractor should establish a freeze period (Appendix C, Reference 8, Guideline 29) that supports the flexible nature of Agile development. Discovery and change are a normal part of Agile development, and change assessments occur frequently, often at the end of each Sprint. Assuming a Sprint cadence of every 2 weeks, and Rolling Wave planning at 3-month Cadence Release points, the Contractor may want to establish a short freeze period, perhaps a 2-week forward window, or the current Sprint Period of Performance (POP). A traditional freeze period such as "current month plus 1" will greatly limit the program's ability to respond to change quickly. A Contractor's freeze period should be defined in a way to support Agile and EV.
- During Rolling Wave Planning some programs implementing agile development processes may find it beneficial to wait until after the planning meeting is held for the next increment of work before finalizing the detailed plan. This should minimize changes once the work has started. An Agile business rhythm may establish the planning meeting for the next increment of work at the end of the current increment, just prior to the start of



the next increment or Cadence Release cycle. For programs that have this defined rapid planning cycle, it is acceptable to decompose planning packages and create work packages inside the current period for work that has not yet started. The detail plan must be approved prior to the start of the work, and such an approach must be compatible with the contractor EVM System Description. The EVMSIG encourages continuous planning to decompose work at the earliest practical time and the establishment of a freeze period to instill baseline stability. It does prescribe a freeze period as part of the process, but allows that to be shorter than the typical current plus one month approach. While the EVM System Description or change control procedures should dictate the process to be used, the EVMSIG does not prohibit a freeze period that is within the current period. The Contractor should establish the definition of product and the Definition of Done at the Feature and Epic level to allow for the creation, removal, and modification of Stories that are developed to satisfy the Feature and Epic functionality without an impact to budget or scope. Requirements are understood at a high level, but we also expect some level of change to emerge as Stories/Features are built and new knowledge is gained. It comes down to having the appropriate level of granularity of the Feature exit criteria. Detailed enough to have a good foundation of "what", but not so prescriptive as to inhibit beneficial change

 The Contractor should establish budgets, or MR reserves, that are inclusive of estimated DRs related to the development effort. When establishing the PMB, some portion of the development effort's budget is retained for eventual DR work off. This allows for risk reduction and addresses the reality of defect identification during later program phases. Proactive identification of DR budgets or reserved capacity can also be accommodated by including this in assumptions for an Epic's Features.



6 Contracting for Agile and EVM

This section discusses contracting best practices for including Agile and EVM disciplines in government contract solicitations. It provides the foundation and background to evolve the approach to contracting for Agile and EVM. The working group recognizes there are various policies, procedures, processes and tools within industry and developed this section understanding that variability exists. We encourage continuous feedback, comments, ideas and suggestions to the working group to continue to promote best practices on this topic.

There are several considerations to be made when entering into a solicitation or contract requiring both an Agile methodology and EVM practices. In some cases, specific clauses are required as well as the recommended use of performance based contracting principles. Traditional artifacts, such as the Integrated Master Plan and System Engineering CDRLs should be approached differently. Managing change with both Agile and EVM requires a mutual understanding of the definition of "change" as applied to the contract scope.

The purpose of including both an Agile development methodology and EVM on a contract is to drive collaboration on the product with a heightened awareness of schedule and cost. EVM is not tied to any specific development methodology and does not prevent the use of other risk management techniques. EVM and agile development are complementary and can be used on the same project. Agile development can be used to incrementally deliver functionality to the customer while EVM provides a standard method for measuring progress. (A-11 Capital Programming Guide (July 2017).

6.1 Defining the Agile Process

An "Agile" product should not be defined by a prescriptive set of requirements as typically seen in government contracting. When Agile is used to create products, not every change equates directly to an Engineering Change Proposal (ECP) or an EVM baseline change. It is critical that all stakeholders of both the buying and the selling entities work together to evolve the final product. Change management at the contract level should be assessed against the final product. The Definition of Done is a key component of defining the Agile product and is critical for both the incremental progress and the final product.

6.2 Successful Agile Contracting

The Software Engineering Institute and Carnegie Mellon University published the RFP Patterns and Techniques for Successful Agile Contracting in November 2016, which introduces recommendations for the appropriate incorporation of a scope document in an RFP. Section C of an RFP usually provides the government's (buyer) requirements and expectations of the contractor's (seller) performance in the form of a Statement of Objectives (SOO) or Statement of Work (SOW). The SOO reflects a Performance-Based Acquisition (PBA) and is best suited for an Agile acquisition. § If a SOO is provided, the government will normally expect the contractor to provide a SOW or a performance work statement (PWS) as part of its proposal.

A government-provided SOW is best suited for a traditional acquisition in which the government has a high degree of confidence in the ability to specify (both qualitatively and quantitatively) the expected approach and product end state. Table 6-1 highlights the differences between a SOO and a SOW.

⁶ See AcqNotes, Acquisition Process, Performance-Based Acquisition, at http://acqnotes.com/acqnote/acquisitions/performance-based-acquisitions



s00	Factor	SOW
The government understands the objectives but expects the end state to evolve.	Government understanding	The government has a high level of confidence in the end state.
Change is expected to be a significant factor in achieving the end state.	Change	Change is not anticipated, or if encountered will not be disruptive.
This approach provides the offerors trade space and flexibility in developing their proposals. It should probably be used unless the totality of the work effort required is very well understood by the government.	Constraint	Constrains offerors to the specific tasks identified, so must be unambiguous and comprehensive. The government needs to apply specific constraints on the tradeoff space of lifecycle cost, performance, interoperability, logistics/training, etc.

Table 6-1: SOO and SOW Differences

The scope defining document (SOO, SOW, or PWS) should communicate the product required, the quality to standards to be achieved, the required date and any schedule or intermediate deliverable items required. An Agile product is not a pre-defined, prescriptive set of requirements. For the Agile methodology to be effective, the seller, buyer and product owner must work together and such collaboration and flexibility must be documented in the contract and scope control document. It is recommended that the documented requirements are flexible enough to not establish impediments that inhibit the contracting officer to use the right clauses to bound the contract and manage change in execution. A comparison between a SOO, PWS and SOW is contained in Table 6-2.

		SOO		PWS		SOW
Buyer	 2. 3. 	Describes requirement stated in outcomes only. Does not identify a technical solution to the requirement Saves time in developing the solicitation	 1. 2. 3. 4. 	Buyer defines work outcomes and results and a detailed PWS. Buyer has more control over what the bidders may propose. May describe performance measures and Quality Assurance objectives or request information from bidders. Links requirement to agency mission and/ or objectives	 2. 3. 	Buyer provides a detailed description of the specific services or tasks the contractor is expected to accomplish the work. Buyer has more control over what the bidder may propose. Used when requirements are well known and provides significant details regarding exactly "how" the work is to be performed.
Seller	1.	Prepares a detailed work plan that serves as the PWS. Includes performance measures, and quality assurance objectives & incentives.	2.	Prepares a proposal that corresponds closely to work approach as described by the Buyer, but still with a goal of achieving desired outcomes. Proposes to meet	 2. 3. 	Prepares a detailed proposal that complies as much as possible with the stated requirements. Is usually not free to propose a different solution except as an alternative proposal Does not encourage seller innovation.



	S00	PWS	SOW
4.	Is free to propose what they believe is the best manner in which to achieve the required outcomes. Encourages seller innovation	required quality assurance objectives and/or performance metrics 3. Enables assessment of work performance against measurable performance standards	

Table 6-2: SOO/PWS/SOW Comparison

In addition to a SOO with stated objectives, an Agile product can also be described in the performance based contract by using a goal oriented product increment roadmap that identifies the product functionality or epics/capabilities. Recommend that the corresponding metrics, names, dates and goals be associated with the acceptance criteria. There should be enough detail in the stated objectives or road map to describe the complete end product, but not so much detail that it prevents execution of a collaborative Agile method. Collaboration between the buyer, the seller and product owner(s) will ensure the business value described is achieved during contract execution for the end product. As progress is made on accomplishing the objectives, each incremental step of feature development should build on the previous one completed and focus on the end goal or a vision of the project.

If a product increment roadmap is utilized, consider its level of specificity. Target the general product needs and objectives to be described in terms of epics or capabilities, and not user stories. The recommended level is where the buyer - seller team has flexibility to define the user stories within the appropriate planning horizon, update the plan, and revise the final technical implementation without needing to make modifications to the contract or EVM baseline. The Agile process implemented within the projects Agile tool should have specific objectives / targets and sprint schedules for each iteration of the project, including approximate release dates, goals and reasons for creating new releases, features that describe how the goals will be met by acceptance criteria and corresponding metrics. This concept is typically characterized by the theory of preservation of alternatives until the latest possible time.

If an Integrated Master Plan (IMP) is required, the product roadmap should be included in the appropriate section of the IMP. Reflecting the "accomplishment" of the target goals is a natural convergence of the product increment roadmap and the events, accomplishments, and criteria documented in the contract IMP. See Sections 3.2 for further discussions on an Agile IMP.

The contract scope control document should be specific as to the capabilities required, cite the objectives leading to a releasable complete solution and include the Definition of Done. However, it should also allow the team the necessary flexibility to be 'Agile' and determine throughout the development exactly how those broad capabilities will be achieved. The contract narrative should focus on small, frequent capability releases, rapid response to changes in technology, and facilitating an open dialog between the developers and end users to ensure high operational value. Documentation should be kept to a minimum and used for reporting purposes to demonstrate frequent iterations and measure progress of the project. Table 6-3 outlines these factors, with the Agile Manifesto and appropriate contracting discussion.



Factor	Agile Manifesto	Contracting Discussion
Documentation	Working software over comprehensive documentation Review the CDRLs and update the contract accord use an "as-built" approach to create the most abso necessary documentation required.	
Planning	Responding to change over following a plan	Use the product increment roadmap and rolling wave planning together for just in time planning, based on top priorities.
Change Management	Customer collaboration over contract negotiation	In Government Contracting there will be requirements that support a target end product. Use the SOO and constant customer collaboration to manage the requirements matrix.

Table 6-3: Factors, Agile Manifesto and Contracting Discussion.

These steps will reduce program, schedule, and technical risk and will remove waterfall method constraints. Once the software baseline and the conceptual design emerge, the shift to small iterations and teams could streamline agility and bring necessary stakeholders together.

6.3 Agile and EVM Solicitation Considerations

There are specific items that may be cited in an Agile and EVM Solicitation. For each solicitation consider the specific agile goals and do not use these items to constrain the agile process. Not all of the items are appropriate for all types of agile execution. Suggestion for consideration include:

Definition of Done (DOD)

Include a provision to agree to a Definition of Done (AKA acceptance criteria), such as the produced working software matches the product vision. Recommended to develop this in parallel with negotiations and include as an appendix. The acceptance criteria (Agile) should be consistent with the exit criteria (EVM) of the work packages.

Include a mechanism in the contract to verify this, such as a demo. If not a demo, a documented provision to account for the selling off of requirements to verify the software produced matches the product vision. The demo or sell-off should occur within a reasonable amount of time after the progress is completed, not at the end of the contract.

Elements to consider for the Definition of Done include, and are not limited to: scope of tests to be conducted and passed, code reviews, coding standards, and code has been re-factored where necessary. The Definition of Done can be defined at various levels, for a story, a feature, a sprint and / or a release.

Product Owner Responsibilities (Customer Interaction)

Include a provision to address the key responsibilities of the Product Owner, defining customer interaction. Examples include, and are not limited to: the initial development and prioritization of the product backlog, potential co-location with team, ongoing revisions and re-prioritization of the product backlog and participation in relevant Agile ceremonies (planning, review, demo, sell-off). It is recommended that the Product Owner / Customer "Proxy" be included on the Buyer IBR team.



Development Team Responsibilities

Include a provision to address the key responsibilities of the development team. Examples include, and are not limited to: the team composition and skill set, time commitment (dedicated or not), a specific number of teams for the contract, potential team co-location and the potential for reassignment without buyer permission.

Iterations

How can the solicitations be approached in more of an iterative way through the use of definitizing options associated with certain incremental objectives established? Modular contracting? Task Orders? Examples include and are not limited to: agreements to run a series of iterations, plan and implement each iteration according to a preselected methodology, require written minutes as output from planning sessions, and synchronize Agile Release Planning with EVM Rolling Wave Planning.

Planning

Does the contract need to include a provision for formal planning? Examples include, and are not limited to: key roles defined, SOW includes product vision and outcomes, high priority items identified in the contraction, process for prioritization / re-prioritization / equivalency swaps, expectations for meeting attendance, and synchronize Agile Release Planning with EVM Rolling Wave Planning.

Reporting

Include a provision for how reporting, including metrics and performance measures will be different. The Agile metrics and EVM data should report a consistent story. Examples include, and are not limited to: working software, modified Software Development / Enterprise Performance Life Cycles, test plans per sprint, sprint burn down charts, product backlogs, epic and release burndown and velocity.

Testing

Does the contract need to include specific testing provisions? Examples include, and are not limited to: multiple testing subcontractors, outsourcing impact to quality, outsourcing impact to team, success metrics defined, integration of outsourced effort, and accounting for the cost of technical subcontract management.

Fixed Price versus Cost Plus

Agile and EVM can be implemented under both Cost type and Fixed price type contracts. While a cost type contract can allow more flexibility, Buyers often feel that they are not able to control program costs given an open-ended contract with only desired outcomes. Using a modular or incremental approach can be an effective scope and cost control mechanism. Under an Agile and EVM Fixed price contract, the Buyer knows exactly how much the effort will cost, with scope, and schedule firmly established, the Buyer and Seller must adopt a cooperative program management process that allows the development team the flexibility to make equivalency trade-offs to achieve a workable product within the constraints of the contract.

Payment Milestones

Performance based Milestone payments may be appropriate (See FAR 32.10) for agile development contracts. Consideration should be given to establishing payment milestones during contract negotiations, allowing for the payment of costs, award or incentive fees. The IMP / IMS may be used to provide insight into schedule critical



path(s), performance risks, and milestones at which risk is retired that should be considered in the selection of payment milestones.

It is recommended to not be overly prescriptive. The payment milestones should be based on significant events or accomplishments and not a finite list of features or number of sprints or releases to be completed. Let the Agile process deliver the product and the payment milestones be based on significant events or accomplishments. The engineering should not be constrained by business and a rigid payment milestone schedule.

6.4 Clauses and Agency Policy Citations

The guidance in this section is intended for the Executive Branch of the Federal Government for large development type contracts. These contracts present sufficient risk to warrant including provisions in the solicitation for supporting the appropriate program management processes and disciplines to bind the contract in execution. The notification of EVM on a solicitation or contract does not change with the addition of the Agile methodology. This section is a cross reference for a list of potential clauses to be considered for inclusion when contracting for Agile and EVM, it does not supersede any other guidance for contracting for EVM. Depending on the agency conducting the solicitation, a combination of these may apply.

Despite any policy references to dollar thresholds, any of the clauses below can be included on a contract should the risk warrant its inclusion. Despite the summary of policy included in this section, the clauses included in the contract awarded will drive contract execution. The list is provided for reference for applicability and is not intended to be a comprehensive set of instructions or exhaustive instructions for contracting for EVM and Agile and will vary by the issuing agency.

6.4.1 EVMS Requirement References

The source of acquisition requirements for an EVMS is the Office of Management and Budget (OMB) Circular A-11, Supplement to the Capital Programming Guide. All subsequent federal and agency specific acquisition requirements reference the A-11. The NDIA IPMD Earned Value Management Systems Application Guide summarizes the federal and agency specific acquisition documents that reference the A-11 EVMS requirements.

The Federal Acquisition Regulation (FAR) Subpart 34.2 (34.201, Policy) states: "An Earned Value Management System (EVMS) is required for major acquisitions for development, in accordance with OMB Circular A-11. The Government may also require an EVMS for other acquisitions, in accordance with agency procedures." Agencies may define their EVMS requirements in agency supplements to the FAR with specific instructions, orders, and guides in accordance with the A-11. Agencies without supplemental guidance reference FAR Subpart 34.2 and the related FAR solicitation or contract clauses.

Agency specific notes:

DoD applies the A-11 and FAR with the Department of Defense Instruction (DoDI) 5000.02. The DoDI references the applicable Defense Federal Acquisition Regulation Supplement (DFARS) paragraphs that define DoD's EVMS policy and contract clause requirements. DoDI 5000.02 Table 8 summarizes the EVM application requirements and documents the applicable thresholds. DoDI 5000.02 Table 9 summarizes the thresholds for EVM reporting requirements. DFARS 234.201 repeats the threshold requirements found in the DoDI Table 8.



- DOE applies the A-11 with DOE Order 413.3B. This order sets the thresholds for EVMS certification and surveillance reviews. DOE Guide 413.3-10A describes how DOE implements EVM on DOE programs.
- NASA applies the A-11 with FAR supplements to fit NASA's mission objectives. NASA's supplement Part 1834 Major System Acquisition, Subpart 1834.2 EVMS, sets the thresholds for EVM requirements.

6.4.2 Performance Based Contracting References

When contracting for an Agile methodology, it is recommended to include provisions for performance based contracting and use of a SOO. Policy documents from OMB and OFPP encourage the use of Performance Based Contracting Acquisition (PBSA) and more specifically, FAR Subpart 37.6 describes "Performance-Based Acquisition". FAR Part 37 Service requires the use of performance-based acquisition for services to the maximum extent practical and prescribes policies and procedures for use of performance-based acquisition methods. Two additional sources for reference are:

- Seven-Steps to Performance-Based Acquisition (guide/instructions for SOO, PWS and QASP etc.)
- DAU Service Acquisition Mall provides tools and templates to create a performancebased service acquisition requirements

6.4.3 Contractual Reporting and Data Deliverables

Contract reporting is directed by contract clauses and data item requirements. Status and funds reporting is essentially unchanged from other contract types and consists of:

- Contract funding including Limitation of Funds, and Limitation of Cost as appropriate.
- Earned Value reporting and Cost and Software Data System reporting with minor modifications discussed elsewhere in this document to account for the inherent differences between waterfall and agile programs.

Other reporting requirements, especially in defense contracts, are established by various Data Item Description (DID) requirements which are typically assigned and cataloged on a DD Form 1423 – Contract Data Requirements List (CDRLs). Prescriptions for these DIDs are contained in agency-specific clauses or policy guidance.

In an Agile software development contract, the working software being developed as a component of the final product is the primary deliverable. Consider modifications to the CDRL expectations given the iterative development fashion and the customer involvement in various activities, such as allowing for "as-built" CDRL's or elimination of CDRLs no longer needed.

In EVM, the Integrated Program Management Report (IPMR) is the primary CDRL. The Agile details underpin the EVM data and the entire set of reporting and management data should work together to tell a consistent story and provide more accurate, timely and reliable data.

The following types of CDRLs are identified as being impacted by the Agile process and future guidance is forth coming to expand information:

- System Engineering CDRLs
- Design CDRLs (depending on contract)
- SW CDRLs
- Test CDRLs



- Training CDRLs
- Program Management CDRLs (including EVM IPMR)
- Agile Reporting Metrics
- IMP (see Section 3.2)

6.5 Contractual Change in an Agile and EVM Environment

All Federal contracts are required to include one of FAR (or Agency specific supplements) cited "changes" clause which asserts that the Buyer (Government) has a unilateral right to change specific aspects of the contract at any time for its sole convenience. This right is counterbalanced by the Seller's (Contractor's) right to request an "equitable adjustment" of the contract value and or to avail themselves of the claims process (via the Disputes Act).

The legacy in government contracting is managing requirements. When requirements are removed, there is an expectation that, consideration will be given to the buyer and the buyer often expects value returned. Conversely, when requirements are added to the contract, the seller expects to receive additional contract value, budget and funding corresponding to the increase in the requirement(s). Typically, when using an EVMS, these changes would also impact the PMB.

Not all changes to the project are "changes" from a contractual point of view or an EVM baseline change. Contractual changes are communicated in writing (usually via a SF30) signed by one or both parties so as to form a 'supplemental agreement' to the contract.

Some changes can be made outside the mechanism of the "changes" clause. These so called "Constructive Changes" are to be avoided. Examples of these include, but are not limited to: improper or excessive inspection / application of technical standards, failure to cooperate with the contractor, defective specifications or improper or inappropriate direction of government. Many "changes" do not rise to the level of a contractual change. Example of these include, but are not limited to: are simple performance trade-offs that do not materially change the terms or conditions of the contract, are resequencing of tasks or events that mutually benefit the parties and do not impact the contract schedule or cost, or are definitions of work that is to be done under the contract (e.g., "technical guidance") that do not change the contract schedule or cost.

Agile, due to its very nature allows (or often encourages) pivots in various directions as the work progresses and more is known. This characteristic can present contractual issues unless:

- Contractual requirements are stated in terms of desired or functional outcomes
- The work and/or cost are constrained through an appropriate contractual mechanism
- The CAM and Product Owner along with the PM should consider the types of change and be aware of the types of change within the Agile process execution and consult on a regular basis with the contracts officer to confirm the type of change

When interpreting change on an Agile and EVM contract, the fundamental consideration of each change should focus on the scope of the contract: Consider the highest level "requirement" or product. Is the highest level product changing? Are the boundaries of the requirements or product purchases changing? For example:

 If the solicitation is for a pickup truck there should be consideration if an SUV is now being required because they are two different vehicles? Without a contract change, neither the buyer nor the seller should accommodate the production of an SUV. To manage this expectation, there should be an acknowledgement that the original product



vision is now changing. If the fundamental product is not changing, consider if the change is something that can be accommodated within the original iron triangle of scope, schedule and budget negotiated during the solicitation.

If the joint buying and selling team, as coordinated with the product owner's visions
decides to accept the change, is there a cost or schedule impact? Document the written
change order, negotiate the change through the official contracting authority for both
budget and schedule and implement the change in the baseline. And ensure that any
corresponding requirements represent the latest definitized changes within the product
boundaries.

6.5.1 Contracting Authority:

As of the writing of this document, the contractual authority in Government Contracting does not change when utilizing Agile and EVM together. The Product Owner does have the authority to make business value decisions that should be coordinated with the Buying Government Program Management Office. The list below are the contributors to manage contractual change, with the ultimate signing authority being between the Buying Contracting Officer and the Selling Contracts Manager:

- Buyer: Contract Officering (CO) / Procurement Contracting Officer (PCO)
- Buyer: Administrative Contracting Officer (ACO)
- Buyer: Contracting Officer's Representative (COR) is the authority for technical guidance, refinement of a technical process or technical definition
- Buyer: Government Program Management Authority
- Seller: Contracts Manager
- Seller: Contracting Program Manager

6.5.2 Program Management Process

There are several recommended Program Management Processes for managing all types of change: Considering defining the necessary processes applicable to the agile solicitation, including:

- Agile Ceremonies various team reviews at multiple levels and time increments for planning and demonstration as a mechanism for all stakeholders to see and accept incremental progress of the completion of the product, as directed by the Product Owner (customer "proxy"). Examples include Release Planning, Sprint Demos, Scrum Meetings, and Release Demos. Agile Ceremonies may supplement or replace the typical reviews being conducted today. Consider documenting how the Agile Ceremonies can be applied in lieu of the traditional examples cited below.
- Engineering Review Board (ERB) / Defect Review Board (DRB) used to manage and review the technical components of the product / requirements
- Configuration Control Board (CCB) used to manage and review the impacts that a
 potential technical change will have on schedule and budget
- Risk Management Review Board used as a forum to identify risks when planning the project and track the potential that a risk will materialize and be mitigated
- Program Reviews a comprehensive review of scope completion within the schedule and budget of the solicitation



 Contractual Documentation – based on the outcome of the ERB, CCB, Risk Review, Agile Ceremonies and Program Reviews, determine appropriate items to be coordinated through contractual change channels, such as letters, ECPs or Requirements Lists (Equivalency Swaps)



Appendix A - EVM/Agile Data Dictionary

This appendix is organized into three sections.

- 1. **EVM Agile Data Dictionary.** This section provides an EVM Agile Data Dictionary and thesaurus of Agile terms and rationale. The intent is to create a common vernacular and a method to harmoniously blend EVM and Agile program management practices.
- 2. **Agile Data Dictionary.** The section is a combination of Agile terms from Scrum Alliance and Agile Alliance.
- 3. **EVM Data Dictionary.** This section includes common EV Systems Management (EVMS) terminology consistent with the EIA-748 Standard for EV Systems.



EVM Agile Data Dictionary

EVM Abv.	EVM Link Term Definition	Rationale to Agile/Scrum Term	AGILE Link Related Term
<u>AC</u>	Actual Cost	Synonymous with ACWP	
ACWP	Actual Cost of Work Performed	Cumulative hours and/or cost to time now for Sprint, Feature, Story, Epic/Capability, and Work Package, as collected by Contractor's corporate accounting system.	Sprint, Feature, Story, Epic/Capability
ASD	Actual Start Date	The start date for the Work Package is when work starts on the earliest Story in Work Package	<u>Story</u>
AFD	Actual Finish Date	The finish date for the Work Package is when work ends on the latest Story in Work Package	Story
BAC	Budget At Completion	Summary of the Work Package, Planning Package, and Summary Level Planning Package budgets	Story, Feature, Epic/Capability
BAC WP	Budget At Completion for Work Package	Total planned Story Points for the Work Package translated to hours, dollars, or other measurable terms based on a validated conversion formula	Story Points
BCWP	Budgeted Cost for Work Performed	The value of work completed at a given point in time, synonymous with "Earned Value". Expressed in dollars representing the portion of the budgeted value of the baseline Work Package that is complete. Example Formula: BCWP = % Complete * BAC, where % Complete = completed Work Package Story Points / current total Work Package Story Points. Note: The Work Package baseline budget (BAC) of the calculation does not fluctuate if the team adds or removes Stories / Story Points provided that the baseline Work Package scope does not change. Changing the total Story Points in a Work Package would impact the % Complete recognition but does not require a baseline change. Example: BAC WP for WP xyz has a baselined estimated cost of \$100,000. The team targeted to deliver 33 of 100 Story Points by the end of Sprint n for WP xyz. At time now the team delivered 28 Story Points. WP xyz: The BCWP \$ and % 100,000 * (28/100) = \$28,000 (28/100) * 100 = 28%	Story Points, Definition of Done, Burnup metric, Story
<u>BCWS</u>	Budgeted Cost for Work Scheduled	The time phased Planned Value for the Feature(s), and their Stories associated to the Work Package. This can be summed to the program level and is developed during release and Sprint planning.	Definition of Done, Features, Story, Release Planning, Sprint Planning



EVM Abv.	EVM Link		AGILE Link
	Term Definition	Rationale to Agile/Scrum Term	Related Term
CV	Cost Variance	A metric for cost performance on a program. It is the difference between budgeted cost of work performed and actual cost (CV = BCWP – ACWP.) A positive value indicates a favorable position and a negative value indicates an unfavorable condition, and is expressed in dollars or as a percentage. The calculation for CV dollars is the difference of BCWP – ACWP. The calculation for CV percentage is the ((CV divided by BCWP) * 100).	Story Points, Burnup metric, Story
		Example: The team targeted to deliver 33 of 100 Story Points weighted Story Value by the end of Sprint n for WP xyz. At time now the team delivered 28 Story Points of weighted Story Value. ACWP cum to date for WP xyz is \$25,000 at end of Sprint n. The Cost Variance \$ and % BCWP to date – ACWP cum to date = CV (100,000 * (28/100) – \$25,000 = \$3000 CV / BCWP to date = CV % (\$3,000 /\$28,000) * 100 = 11%	
DUR	Duration	The Work Package performance period is the earliest start and latest finish of all features (and their weighted Stories) associated to the Work Package	<u>Story</u>
EAC	Estimate at Completion	An EVM performance metric that equals Actual Cost of Work Performed plus the estimated costs to complete (Estimate to Complete (ETC)) of the authorized work remaining.	
ESD	Early Start Date	The earliest forecasted start date of the Feature, Epic/Capability, Work Package or Planning Package.	Feature, Epic/Capability
EFD	Early Finish Date	The earliest forecasted finish date of the Feature, Epic/Capability, Work Package or Planning Package.	Feature, Epic/Capability
ETC	Estimate to Complete	The total expected costs for all work remaining on the contract. There are several ways an agile program can calculate the ETC. An example is using the remaining Story Points of the related Feature and/or Work Package. This number is translated into hours by dividing the remaining Story Points by the Team's Velocity and then multiplying by the number of hours in one Sprint. A dollar value may then be determined by applying the appropriate resource rate. Remaining Story Points: 500 Team Velocity: 125 Story Points / Sprint Hours / Sprint: 400 ETC = 500/125 * 400 = 1,600 hours	Story Point, Team, Feature, Velocity, Sprint Backlog, Tasks



EVM Abv.	EVM Link Term Definition	Rationale to Agile/Scrum Term	AGILE Link Related Term
<u>EV</u>	Earned Value	The value of completed work expressed in terms of the budget assigned to that work. Synonymous with rationale of BCWP.	
<u>EVMS</u>	EV System	A program management system that establishes the relationship between the cost, schedule, and technical aspects of the work; measures progress objectively with earned value metrics. The Agile/Scrum data can be leveraged for input of the program scope, schedule and cost performance and estimate to complete into the EVMS. Typically, the Agile/Scrum data resides in the Agile tool.	
EVT	Earned Value Technique	Defines the method used to earn the budgeted value for performance on a Work Package. Examples are LOE, percent complete, 0/100, 25/75, 40/60, 50/50, and weighted milestones. In many examples in this document, the EVT used is Percent Complete, with Stories/Story Points representing the subordinate detail.	Story, Definition of Done
HR	Hours	Fundamental unit of measure for budget or performance; for example, weighted Story Values expressed as Story Points converted to effort hours.	Story Points
<u>IMP</u>	Integrated Master Plan	An event driven plan to manage program activities, which defines measurable and traceable program Events, Accomplishments, and Criteria to satisfy programmatic, and technical product and service requirements. This planning aligns to Product Backlog refinement which aligns with the event driven concepts (Events, Accomplishments, and Criteria) of the IMP. Includes defining the work products (Epic/Capabilities and Features) for the complete system and aligning to program milestones.	Product Backlog Refinement, Epic/Capability, Features
<u>IMS</u>	Integrated Master Schedule	A time dependent, task oriented schedule containing the networked, detailed tasks necessary to ensure successful program execution and that is integrated with the Integrated Master Plan. This aligns with the Product Roadmap and the Product Backlog refinement resulting in scheduling the Epic/Capabilities and Features into releases, i.e. Release Planning throughout the development life cycle allowing us to plan to a Work Package level of the IMS. The Release Planning must contain the necessary logic and time-phasing to support program requirements and provide accurate progress information toward Product Backlog completion.	Product Backlog Refinement, Release Planning,
<u>IPT</u>	Integrated Product Team	Cross functional team members working together consistently in a predefined pattern. In contrast to traditional methods that bring people in as needed.	<u>Team</u>



EVM Abv.	EVM Link Term Definition	Rationale to Agile/Scrum Term	AGILE Link Related Term
LOE	Level of Effort	Any effort which is defined as a support type task having no practicable measurable output or product that can be discretely planned and objectively measured at the Work Package level.	
Interim Milestone	Interim Milestone	In an IMS, a milestone may indicate the start, an interim step, or the end of one or more activities. The term weighted milestone as used in the Earned Value Management System represents an Earned Value Technique (EVT) and the milestone is weighted with a value of hours, dollars, or other unit of measurement for performance recognition.	Product Backlog Planning, Epic/Capability, Features, Release, Definition of Done
Milestone	Milestone	Any zero-duration event that marks the completion of a significant activity e.g. releases, reviews, Sprints	Releases, Reviews, Sprints
<u>PMB</u>	Performance Measurement Baseline	The time phased budget plan against which contract performance is measured. Through product and Release Planning, establish budget values for Epics/Capabilities throughout the program and their Features within next Release(s) for time phased work. Nearest release Features are assigned to Work Packages, Planning Packages may be used for ensuing Releases. These Planning Packages and Work Packages have been networked, resource loaded and leveled to establish the PMB.	<u>Features,</u> <u>Release</u>
POP	Period of Performance	The number of working days or calendar days, from a specified commencement date to a specified completion date. The Work Package period of performance can be aligned to the beginning of the first Sprint and end of last Sprint.	<u>Sprint</u>
<u>PP</u>	Planning Package	A logical aggregation of work within a Control Account, normally far-term effort, which does not have sufficient definition to define individual Work Packages. It is collection of Epics/Capabilities or Features budgeted and time phased to corresponding future Releases.	Epic/Capability, Features, Release
Product Increment Roadmap	Product Increment Roadmap	The Product Increment Roadmap is the time-phased delivery plan for the functionality in the Product Backlog. The Product Roadmap is also referred to as the "Program Roadmap" or "Release Roadmap".	Product Roadmap, Release Roadmap



EVM Abv.	EVM Link	Deticuels to Avila/Comm. Torre	AGILE Link
RAM	Responsibility Assignment Matrix	A depiction of the relationship between the Work Breakdown Structure (WBS) elements and the Organizational Breakdown Structure (OBS) assigned, and defines who is responsible for the CA budget. In Agile, the PO manages the product Backlog and coordinates with the CAM for the scope, schedule, and costs of the product being produced.	PO, Product Backlog
SOW	Statement of Work	Product Backlog and Release plan should be traceable to the SOW	Product Backlog, Release Plan
Status Meeting	Status Meeting	A status meeting includes Agile reporting artifacts and EVM performance metrics and reports.	Agile reporting artifacts
SRA	Schedule Risk Assessment	Schedule Risk Assessment (SRA) is a technique to connect the risk information of program activities to the baseline schedule, in order to provide sensitivity information of individual program activities to assess the potential impact of uncertainty on the final program duration and cost.	
SV	Schedule Variance	A variance from baseline plan indicating an ahead-of, or behind, schedule position expressed in dollars representing the value of work that is ahead or behind the baseline plan. The calculation for SV in dollars is the difference of BCWP – BCWS. The calculation for SV percentage is the ((SV divided by BCWS) * 100). Example: BAC WP for WP xyz has a baselined estimated cost of \$100,000. The team targeted to deliver 33 of 100 Story Points by the end of Sprint n for WP xyz. At time now the team delivered 28 Story Points. The Schedule Variance \$ and % BCWP to date – BCWS cum to date = SV (\$100,000*(28/100) – (\$100,000)*(33/100) = \$-5000 SV / BCWS = SV % (-\$5,000 /\$33,000) * 100 = -15%	Story, Story Point, Sprint
TASK	<u>Task</u>	An IMS Task is typically a Work Package, however, in Agile, Teams typically define task at a level below the Story (outside of the IMS). Not all Agile teams explicitly track tasks.	Story, Tasks
VARs	Variance Analysis Reports	An EVM systems output that provides variance information of actual performance compared to the baseline plan. Supporting documentation from the Agile system can/should support the VAR.	Agile System, Impediment List
VAC	Variance at Completion	The difference between the total budget and the estimated cost at completion. The calculation is BAC minus EAC (EAC = actuals incurred to date plus estimate to complete (ETC)).	



EVM Abv.	EVM Link Term Definition	Rationale to Agile/Scrum Term	AGILE Link Related Term
WBS	Work Breakdown Structure	A hierarchical product-oriented division of product scope is typically depicted as Epic/Capability, Features, Story, Tasks, for authorization, tracking, and reporting purposes	Epic/Capability, Features, Story, Tasks
WP	Work Package	A Work Package is simply a task/activity or grouping of work. A Work Package is the point at which work is planned, progress is measured, and earned value is computed. An Agile Work Package will typically contain one or more Features.	<u>Feature</u>



Agile Data Dictionary

AGILE TERM	AGILE DEFINITION
BURNDOWN CHART	The trend of work remaining across time in a Sprint, a release or in a product. The burn down chart is a publicly displayed chart showing remaining work in the Sprint Backlog. Updated every day, it gives a simple view of the Sprint progress.
BURNUP CHART	The trend of work completed across time in a Sprint, a release or in a product. The burnup chart is a publicly displayed chart showing completed work in the Sprint Backlog. Updated every day, it gives a simple view of the Sprint progress.
BACKLOG GROOMING	The team (or part of the team including the PO) meet regularly to "groom the product Backlog", in a formal or informal meeting which can lead to any of the following: • removing Stories that no longer appear relevant • creating new Stories in response to newly discovered needs • re-assessing the relative priority of Stories • assigning estimates to Stories which have yet to receive one • correcting estimates in light of newly discovered information • splitting Stories which are high priority but too coarse grained to fit in an upcoming Sprint
BACKLOG	A Backlog is a list of Features or technical tasks which the team maintains and which, at a given moment, are known to be necessary and sufficient to complete a program or a release: • if an item on the Backlog does not contribute to the program's goal, it should be removed; • on the other hand, if at any time a task or Feature becomes known that is considered necessary to the program, it should be added to the Backlog.
Buyer	Buyer should be considered as the Government Customer. The individual with the contracting authority represents the buyer for legal purposes but the "Buyer" is in fact the entire customer team
CADENCE	Refer to definition for Release: Cadence Release.
CAPABILITY	Capability and Epics may be used interchangeably. Both are recognized as customer required abilities of the system that provide value and is associated with specific Feature(s) and their Stories that must be satisfied for its completion.
DAILY SCRUM MEETING	A short status meeting held daily by each team. Team members synchronize their work and progress and report any impediments to the Scrum Master for removal.
DEFINITION OF DONE	Complete as mutually agreed to by all parties and conforming to an organization's standards, conventions and guidelines. Note that an outcome of product and Release Planning is to create a Definition of Done, which equates to IMP accomplishment criteria, for Epic/Capabilities and Features respectively.
EPIC	Epics may represent core business capabilities which are defined by the customer or stakeholders. A large grained definition of a need that will likely take more than one release to complete. Can be split into Features and eventually Stories. Epics are part of the product Backlog and should have some form of relative sizing estimate.
ESTIMATED WORK REMAINING	The number of estimated hours that remain to be worked for any Story/task. This estimate is updated on a regular basis until the Story/task is complete for the Definition of Done.



AGILE TERM	AGILE DEFINITION
FEATURE	A discrete or coherent functionality within an Epic/Capability, scheduled to be completed within a release (cadence or Capability), and comprised of a collection of logically cohesive Stories. All Features should have clearly defined objective technical completion criteria. This is the lowest level of earned value baseline
IMPEDIMENT LIST	scope definition. List of items or bugs impeding progress
INCREMENT	Synonymous with Cadence Release (also known as Release or Capability Release)
ITERATION	Synonymous with Sprint
Lean	As defined by Wikipedia, Lean Six Sigma is a methodology that relies on a collaborative team effort to improve performance by systematically removing waste and reducing variation. It combines lean manufacturing/lean enterprise and Six Sigma to eliminate the eight kinds of waste: Defects, Over-Production, Waiting, Non-Utilized Talent, Transportation, Inventory, Motion, and Extra Processing
PRODUCT BACKLOG	The master list of all functionality at the Epic and Feature level that is desired in the product and any other elements needed to produce the product, even if not in the final product. Product Backlog is prioritized from most to least important.
PRODUCT BACKLOG DELTA	Reports the difference in total Features, and/or equivalent weighted Story Value in Story Points summarized to Features, planned based on changes to the Sprint Backlog.
PRODUCT BACKLOG PLANNING	A process in which the team maps the product Epic/Capabilities to Features that are to be accomplished based on customer agreement that specifies what the product must do and when the functionality will be delivered within a timeboxed schedule.
PRODUCT OWNER (PO)	The person responsible for maintaining the Product Backlog by representing the interests of the stakeholders. The product owner is a new role to be established when contracting for Agile. The role of the product owner may start to be defined and included as part of the solicitation of the contract. The definition should include identifying if the buyer or the seller is supplying the PO. Best practice recommends that the buyer is responsible to identify and provide a product owner. The full set of responsibilities may be finalized as part of kick-off. Consider implementing a service level agreement.
RELEASE	There are two broad types of releases. Capability Release - A Capability Release is typically based on customer agreement that specifies what the product must do in context to the release plan. Cadence Release - working software released on a regular or timeboxed schedule. Timebox length varies widely, but is static throughout the development. In either case, the content of the release is determined thru product Backlog refinement/Release Planning. Agile development efforts commonly use Cadence Releases.
RELEASE PLANNING	A process in which the team maps the product Backlog Epic/Capabilities to Features and Stories that are to be accomplished based on customer agreement that specifies what the product must do and when the functionality will be delivered within a timeboxed schedule.



AGILE TERM	AGILE DEFINITION
SCRUM	An incremental product development methodology commonly used to manage the program when applying Agile practices. A Scrum team works in a highly collaborative and team centric manner to achieve the team objectives.
SCRUM MASTER	The person responsible for the Scrum process, making sure it is used correctly and maximizes its benefits. Scrum is facilitated by a Scrum Master, whose primary job is to remove impediments to the ability of the team to deliver the Sprint goal. The Scrum Master is not the leader of the team (as they are selforganizing) but acts as a buffer between the team and any distracting influences. The Scrum Master ensures that the Scrum process is used as intended.
SCRUM TEAM	The Scrum Team is made up of the PO, Scrum Master and Team.
Seller	Refers to the contractor providing the solution and product requested by the buyer.
Statement of Objective (SOO)	Provides basic, top-level objectives of an acquisition and is provided in the request for proposal (RFP) in lieu of a government-written statement of work (SOW).
SPRINT	A timebox of work for which the duration is defined by the team and related to their optimal work cadence. Sprint durations are typically fixed and are usually between 1 and 6 weeks in duration. During the Sprint, the team works to turn a portion of the Product Backlog it has selected into an increment of potentially shippable product functionality.
SPRINT BACKLOG	A list of tasks to be completed during the Sprint.
SPRINT BACKLOG TASK	One of the tasks that the team or a team member defines as required turning committed Product Backlog items into system functionality.
SPRINT PLANNING MEETING	A meeting at the beginning of each Sprint in which the team plans the work to be accomplished during the Sprint and confirms the criteria for work completion.
SPRINT RETROSPECTIVE MEETING	A meeting of short duration which is facilitated by the Scrum Master at which the Team discusses the just concluded Sprint that determines what could be changed that might make the next Sprint more enjoyable or productive.
SPRINT REVIEW MEETING	A short meeting at the end of every Sprint at which the team demonstrates to the PO and interested stakeholders what it was able to accomplish during the Sprint. A key objective of the review is to get product feedback from the stakeholders.
STAKEHOLDER	Someone with an interest in the outcome of a program, either because he or she has funded it, will use it or will be affected by it.
STORY (USER STORY)	Part of a Feature that can be estimated in Relative size and complexity and prioritized in Sprint Backlog. Stories are sized to fit within a Sprint. The completion of Stories can be used to calculate earned value.
STORY MAPPING	A recent practice intended to provide a more structured approach to Release Planning; Story mapping consists of ordering Stories along two independent dimensions. The "map" arranges user activities along the horizontal axis in rough order of priority (or "the order in which you would describe activities to explain the behavior of the system"). Down the vertical axis, it represents increasing sophistication of the implementation. Given a Story map so arranged, the first horizontal row represents a "walking skeleton", a barebones but usable version of the product. Working through successive rows fleshes out the product with additional functionality.



AGILE TERM	AGILE DEFINITION
STORY POINTS (ESTIMATES IN)	Agile teams express estimates in units of "Story Points", providing for the use of Story Point Velocity for planning purposes. "Velocity", in the sense Agile teams use the term, has no preferred unit of measurement. Velocity allows teams to compute the expected remaining duration of the program, as a number of Sprints, each Sprint delivering some amount of Features. Another important reason has to do with the social and psychological aspects of estimation: using units such as Story Points to estimate a weighted Story Value, emphasizing relative difficulty over absolute duration, relieves some of the tensions that often arise between developers and managers around estimation: for instance, asking developers for an estimate then holding them accountable as if it had been a firm commitment.
STORY SPLITTING	Before a Story is ready to be scheduled for implementation in an upcoming Sprint, it should be "small enough", the usual rule of thumb being "a Story that can be completed within the Sprint".
	However, many Stories start out larger than that. "Splitting" consists of breaking up one Story into smaller ones, while preserving the property that each Story separately has measurable business value.
TEAM	A cross-functional group of people that is responsible for managing itself to develop product for every Sprint. Team members' work together consistently in a predefined pattern. In contrast to traditional methods that bring people in as needed.
TIMEBOX or TIMEBOXED	A period of time that cannot be exceeded and within which an event or meeting occurs. An example is the Daily Scrum meeting which is typically timeboxed to 15 minutes and ends at that time regardless.
VELOCITY	At the end of each Sprint, the team adds up effort associated with Stories that were completed during that Sprint. This total is called velocity. (Completed weighted Story Value in Story Points / Sprint Length)
	Knowing velocity, the team can compute (or revise) an estimate of how long the program will take to complete, based on the estimates associated with remaining Stories and assuming that velocity over the remaining Sprints will remain approximately the same.



EVM Data Dictionary

EVM TERM	EVM DEFINITION
ACCOUNTING PERIOD	The period of time during which actuals will be collected for transfer into the EV System for reporting purposes.
ACTUAL COST (AC)	The costs actually incurred and recorded in the general ledger.
ACTUAL COST OF WORK PERFORMED (ACWP)	The costs actually incurred and recorded in the EV System for accomplishing the work performed within a given accounting period. ACWP reflects the applied costs that may be expressed as a value for a specific period or cumulative to date. (See also <i>Estimated Actuals</i> .)
ALLOCATED BUDGET	See Total Allocated Budget.
APPORTIONED EFFORT (AE)	Effort that by itself is not readily measured or divisible into discrete Work Packages but is related in direct proportion to the planning and performance of other discrete effort.
AUTHORIZATION TO PROCEED (ATP)	Official authority for the Contractor to begin work. It is usually issued by the procuring contracting officer.
AUTHORIZED UNPRICED WORK (AUW)	A contract scope change which has been directed by the government contracting officer but has not yet been fully negotiated/definitized. It includes a value, excluding fee or profit, typically associated with the authorized, unpriced change order.
AUTHORIZED WORK	That effort that has been definitized and is on contract plus that effort for which definitized contract costs have not been agreed to but for which written authorization has been received.
BASELINE	See Performance Measurement Baseline.
BASELINE SCHEDULE	The original time-phased plan incorporated into the Integrated Master Schedule against which schedule status is compared or measured.
BILL OF MATERIAL (BOM)	A listing of material items required to complete the production of a single unit. When actual or expected prices are applied, it becomes the Priced Bill of Material (PBOM).
BLOCK PLANNING	The periodic process of converting Summary Level Planning Packages into control accounts and Control Account Planning Packages into Work Packages. The time period chosen reflects blocks of time from a specific contractual milestone to a subsequent specific contractual milestone.
BUDGET AT COMPLETION (BAC)	The sum of all budgets established for the contract through any given WBS/OBS level. When associated with a level it becomes Control Account BAC, Performance Measurement Baseline BAC, etc. (See <i>Total Allocated Budget.</i>)
BUDGETED COST FOR WORK PERFORMED (BCWP)	The sum of the budgets for completed Work Packages and completed portions of open Work Packages, plus the applicable portion of the budgets for level of effort and apportioned effort. May be expressed as a value for a specific period or cumulative to date.



EVM TERM	EVM DEFINITION	
BUDGETED COST FOR WORK SCHEDULED (BCWS)	The sum of the budgets for all Work Packages, Planning Packages, etc., scheduled to be accomplished (including in-process Work Packages), plus the amount of level of effort and apportioned effort scheduled to be accomplished within a given time period. May be expressed as a value for a specific period, or cumulative to date.	
CONTRACT BUDGET BASE (CBB)	The sum of the negotiated contract cost plus the estimated cost of authorized unpriced work. This represents the total amount of performance measurement budget that may be allocated to contract work. (See Total Allocated Budget).	
CONTRACT DATA REQUIREMENTS LIST (CDRL)	The standard format for identifying potential data requirements in a solicitation, and deliverable data requirements in a contract. The purpose of the CDRL is to provide a standardized method of clearly and unambiguously delineating the Government's minimum essential data needs.	
CONTRACT PERFORMANCE REPORT (CPR)	A contractually required report, prepared by the Contractor, containing performance information derived from the internal EV System that provides status of progress on the contract (DI-MGMT-81466A). (See also Integrated Program Management Report).	
CONTRACT WORK BREAKDOWN STRUCTURE (CWBS)	The complete WBS for a contract. It includes the DoD approved WBS for reporting purposes and its discretionary extension to lower levels by the Contractor, in accordance with government direction and the contract work statement. It provides for the product-oriented decomposition of contract work into major elements that include all the hardware, software, data and/or services that are the responsibility of the Contractor.	
CONTRACTOR	An entity in private industry which enters into contracts with the government. In this guide, the word also applies to government-owned, government-operated activities which perform work on major defense programs.	
CONTROL ACCOUNT (CA)	The Control Account is the intersection of one WBS element and one OBS element representing a discrete portion of program scope assigned to an individual manager. The Control Account is the minimum level where technical, schedule, and cost responsibility exists.	
CONTROL ACCOUNT MANAGER (CAM)	A single manager within the Contractor's organizational structure that has been given the authority and responsibility to manage one or more control accounts.	
CONTROL ACCOUNT PLAN (CAP)	The documented representation of the time-phased integration of scope, schedule and resources for all control account authorized work.	
COST ACCOUNTING STANDARDS (CAS)	Requirements established by the CAS Board to ensure consistent and proper accounting for direct and indirect costs applied to government contracts.	



EVM TERM	EVM DEFINITION	
COST ACCOUNTING STANDARDS BOARD (CASB)	An independently established statutory Board. The Board has the exclusive authority to make, promulgate, and amend cost accounting standards and interpretations designed to achieve uniformity and consistency in the cost accounting practices governing the measurement, assignment, and allocation of costs to contracts with the United States (41 U.S.C. 1501 et seq., formerly, 41 U.S.C. 422).	
COST ACCOUNTING STANDARDS BOARD (CASB) DISCLOSURE STATEMENT	A written description of a Contractor's cost accounting practices and procedures.	
COST PERFORMANCE INDEX (CPI)	The ratio of earned value to actual cost expenditure.	
COST VARIANCE (CV)	A metric for showing cost performance derived from earned value data. It is the mathematical difference between Budgeted Cost for Work Performed and Actual Cost of Work Performed. A positive value indicates a favorable condition and a negative value indicates an unfavorable condition. It may be expressed as a value for a specific period of time or cumulative to date.	
CRITICAL ACTIVITY	A discrete Work Package or Planning Package (or lower level tasks/activities) that resides on the critical path.	
CRITICAL PATH	A sequence of discrete Work Packages and Planning Packages (or lower level tasks/activities) in the network that has the longest total duration with the least amount of total float/slack through an end point that is calculated by the schedule software application.	
CRITICAL PATH ANALYSIS	A network analysis technique used to predict program duration by analyzing which sequence of activities (which path) has the least amount of scheduling flexibility (the least amount of float). See <i>Network Schedule</i> .	
CURRENT PERIOD	Accounting period in which the program is currently executing, i.e., time now.	
DETAIL PLANNING	The act of defining the scope, schedule and budget of a Planning Package into more detailed Work Packages with earned value techniques. Or the act of further defining the scope, schedule and budget of a SLPP into more detailed control accounts.	
DIRECT COSTS	Any costs that may be specifically identified with a singular cost objective.	
DISCRETE EFFORT	Tasks related to the completion of specific end products or services and can be directly planned and measured.	
DRIVING PATH	The longest sequence of discrete tasks/activities from time-now to a selected interim contract milestone. Discrete tasks/activities on the driving path have the least amount of total float/slack to the interim contract milestone. Driving path may not be part of the contract critical path.	
EARNED VALUE (EV)	See Budgeted Cost for Work Performed (BCWP).	
EV (EVM)	A program management technique for measuring program performance and progress in an objective manner.	



EVM TERM	EVM DEFINITION	
EV SYSTEM (EVMS)	An integrated management system that integrates the work scope, schedule, and cost parameters of a program in a manner that provides objective performance measurement data. It measures progress objectively with earned value metrics; accumulates direct costs; allows for analysis of deviations from plans; facilitates forecasting the achievement of milestones and contract events; provides supporting data for forecasting of estimated costs; and fosters discipline in incorporating changes to the baseline in a timely manner.	
EV SYSTEM COMPLIANCE	The continuing implementation, operation, and maintenance of the Contractor's EV System in accordance with the 32 Guidelines in EIA-748.	
EV SYSTEM (EVMS) GUIDELINES	The 32 Guidelines contained in the EIA-748 (current version) Standard that establish the framework for a Contractor's EVMS.	
EV SYSTEM SURVEILLANCE	A recurring process for assessing the continuous compliance of the Contractor's EV System against the 32 Guidelines in EIA-748.	
EARNED VALUE TECHNIQUE (EVT)	A specific technique (e.g., Milestone Method, Percent Complete, 50/50, 0/100, Units Complete, Apportioned Effort, LOE, etc.) selected to represent the measurement of work scope progress and accomplishment in a Work Package.	
ELEMENTS OF COSTS (EOC)	Product costs are decomposed into the elements of cost. These elements are comprised of labor, materials, other direct costs and overhead. EOCs represent the cost of products that are typical across industry.	
ENTERPRISE RESOURCE PLANNING (ERP)	See Manufacturing/Enterprise Resource Planning (M/ERP) System.	
ESTIMATE AT COMPLETION (EAC)	The current estimated total cost for program authorized work. It equals Actual Cost of Work Performed plus the estimated costs to complete (Estimate to Complete (ETC)) the authorized work remaining. EAC does not include profit or fee.	
ESTIMATE TO COMPLETE (ETC)	Estimate of costs to complete all work from a point in time to the end of the program.	
ESTIMATED ACTUALS (EA)	A value entered into the EV System to represent direct costs for material and/or subcontracted items for which earned value has been taken but invoices or billings have not entered the accounting system.	
ESTIMATED COST (ESTIMATED ACTUAL)	An anticipated cost for specified work scope. Also known as estimated actual.	
FORMAL REPROGRAMMING	The process of establishing an Over Target Baseline (OTB) and/or Over Target Schedule (OTS).	
FORWARD PRICING RATE AGREEMENT (FPRA)	An agreement between a Contractor and a government agency in which certain indirect rates are established for a specified period of time. These rates are estimates of costs and are used to price contracts and contract modifications.	



EVM TERM	EVM DEFINITION		
FREEZE PERIOD	A period of time when baseline changes are limited. See Guideline 29 (For reference see Appendix C Item 8) for information on exceptions to making baseline changes within the freeze period.		
GENERALLY ACCEPTED ACCOUNTING PRINCPLES (GAAP)	The standard framework of guidelines for financial accounting used in any given jurisdiction; generally known as accounting standards or standard accounting practice.		
GENERAL LEDGER	A complete record of financial transactions over the life of a company. The ledger holds account information that is needed to prepare financial statements, and includes accounts for assets, liabilities, owners' equity, revenues and expenses.		
GENERAL & ADMINISTRATIVE (G&A)	Per FAR Subpart 2.1: G&A expense means any management, financial, and other expense which is incurred by or allocated to a business unit and which is for the general management and administration of the business unit as a whole. G&A expense does not include those management expenses whose beneficial or causal relationship to cost objectives can be more directly measured by a base other than a cost input base representing the total activity of a business unit during a cost accounting period.		
GROUPING, PEGGING, AND DISTRIBUTION	Developed as a way to combine material requirements across programs for procurement, fabrication, and assembly purposes but still allow for exact cost assignment back to the originating requirement.		
HIGH VALUE MATERIAL	Major components, assemblies, or critical piece-part items, etc. that are identified based on an analysis of material categories a company needs to procure and consume in the integration and build of an end item on a program.		
HORIZONTAL INTEGRATION	The logical relationships and time-phasing between tasks and milestones from –program start to finish.		
HOURS	Unit of measure.		
INDIRECT COSTS	Costs that cannot be identified specifically against a particular program or activity and must be controlled and budgeted at a functional or organizational level.		
INTEGRATED MASTER PLAN (IMP)	An event-driven plan that documents the significant accomplishments necessary to complete the work and ties each accomplishment to a key program event.		
INTEGRATED MASTER SCHEDULE (IMS)	An integrated, networked schedule containing all of the detailed activities necessary to accomplish the objectives of a program. When coupled with the Integrated Master Plan, it provides the time spans needed to complete the accomplishments and criteria of the Integrated Master Plan events. The IMS normally contains all levels of schedules for the program (master, intermediate, and detailed).		
INTEGRATED PRODUCT TEAM (IPT)	A multidisciplinary team assigned management responsibility for one or more elements of an acquisition program.		



EVM TERM	EVM DEFINITION	
INTEGRATED PROGRAM MANAGEMENT REPORT (IPMR)	A contractually required report, prepared by the Contractor, containing performance information derived from the internal EV System. Provides status of contract cost and schedule performance (DI-MGMT- 81861A). The IPMR is being phased in to replace the Contract Performance Reports (DI-MGMT-81466) and the Integrated Master Schedule (DI-MGMT-81650).	
INTERIM MILESTONE	A zero-duration interim step within the schedule that links to an event milestone marking the due date for specified work scope criteria completed. An interim milestone may mark the start, an interim step, or the end of one or more activities.	
LABOR EFFICIENCY VARIANCE	A variance relative to labor that is equal to the earned labor hours less actual labor hours multiplied by the earned hourly rate (i.e., (Earned Hours – Actual Hours) x Earned Rate). It reflects the number of hours actually expended versus the number of hours earned to complete the planned work.	
LEVEL OF EFFORT (LOE)	Any effort with no measurable output or product that cannot be discretely planned or objectively measured; support type tasks are an example of LOE.	
MANAGEMENT RESERVE (MR)	An amount of the total budget withheld for management control purposes for future considerations to handle execution risks. It is not part of the Performance Measurement Baseline.	
MANUFACTURING RESOURCE PLANNING (MRP)	See Manufacturing/Enterprise Resource Planning (M/ERP) System.	
MANUFACTURING/ENTERPRISE RESOURCE PLANNING (M/ERP) SYSTEM	A method for the effective planning of all resources of a manufacturing Contractor. It integrates planning of all aspects (not just production) of a manufacturing firm. It includes functions such as business planning, production planning and scheduling, capacity requirement planning, job costing, financial management and forecasting, order processing, shop floor control, time and attendance, performance measurement, and sales and operations planning.	
MATERIAL CATEGORIES	Classes of material defined in the Contractor's EV System Description and Manufacturing/Enterprise Resource Planning System Description.	
MATERIAL CONTROL SYSTEM	See Manufacturing/Enterprise Resource Planning System and Material Management and Accounting System.	
MATERIAL MANAGEMENT AND ACCOUNTING SYSTEM (MMAS)		
MILESTONE	A zero-duration schedule event marking the due date for accomplishment of a specified work scope or objective. A milestone may mark the start, an interim step, or the end of one or more activities.	



EVM TERM	EVM DEFINITION		
NEAR-CRITICAL PATH	The lowest float or slack paths of discrete Work Packages and Planning Packages (or lower level activities) in the network that has the next longest total duration nearest to the critical path.		
NEGOTIATED CONTRACT COST (NCC)	The cost negotiated in a cost-plus-fixed-fee contract or the negotiated contract target cost in either a fixed-price-incentive contract or a cost-plus-incentive-fee contract; does not contain profit or fee. NCC does not include the estimated value of undefinitized change orders, known as Authorized Unpriced Work.		
NETWORK SCHEDULE	A schedule format in which the activities and milestones are represented along with the interdependencies between activities. It expresses the logic of how the program will be accomplished.		
NOT TO EXCEED (NTE)	The portion of an estimated price for work scope the Contractor is allowed to bill the government before reaching a final agreement on contract terms. Expenditures against this work scope are limited to this value.		
ORGANIZATIONAL BREAKDOWN STRUCTURE (OBS)	The hierarchical arrangement of the organization established to manage the resources tasked with performing the work on a specific contract or program.		
OTHER DIRECT COSTS (ODC)	A cost that can be identified specifically with a final cost objective that is not treated as a direct material cost or a direct labor cost.		
OVER TARGET BASELINE (OTB)	A new baseline for management when the original objectives cannot be met and new goals are needed for management purposes. An overrun to the Contract Budget Base (CBB) which is formally incorporated into the Performance Measurement Baseline for management purposes. The difference between the Total Allocated Budget and CBB is the amount of the overrun incorporated into the budget.		
OVER TARGET SCHEDULE (OTS)	A replanned schedule baseline that extends beyond the contract milestones and/or delivery dates. An OTS is usually accompanied by an increase in budgets resulting in a corresponding Over Target Baseline (OTB).		
OVERHEAD	See Indirect Cost.		
PERFORMANCE MEASUREMENT BASELINE (PMB)	A time-phased resourced plan against which the accomplishment of authorized work can be measured.		
PERFORMING ORGANIZATION	The organizational unit that applies resources to accomplish assigned work scope.		
PERIOD OF PERFORMANCE (POP)	The number of working days or calendar days, from a specified commencement date to a specified completion date, as provided for in a contract.		
PLANNING PACKAGE (PP)	A logical aggregation of future work within a control account that cannot yet be planned in detail at the Work Package or task level.		



EVM TERM	EVM DEFINITION	
PRICE VARIANCE	A variance relative to material that is equal to the budgeted unit price less the actual unit price multiplied by the actual quantity of material used, (i.e. (Budgeted Unit Price – Actual Unit Price) x Actual Quantity.) It reflects a change between the originally budgeted price of material and the actual price.	
PROGRAM BUDGET	The total budget for the program including all allocated budget, management reserve, and undistributed budget.	
RATE VARIANCE	A variance relative to labor that is equal to the planned labor rate less actual labor rate multiplied by the actual labor hours used to execute the effort, (i.e., (Budgeted Rate – Actual rate) x Actual Hours.) It reflects a change between the originally budgeted labor rate and the actual labor rate.	
REPLANNING	A realignment of schedule or reallocation of budget for remaining effort within the existing cost and schedule constraints of the contract. In this case, the Total Allocated Budget does not exceed the Contract Budget Base, nor is the schedule adjusted to extend beyond the contractually defined milestones.	
RESIDUAL MATERIAL	Material procured for a contract that becomes excess to the needs of the contract.	
RESOURCE PLAN	The schedule for the planned expenditure of program resources for accomplishment of program work scope.	
RESPONSIBILITY ASSIGNMENT MATRIX (RAM)	A chart showing the relationship between the Contract Work Breakdown Structure elements and the organizations assigned responsibility for ensuring their accomplishment. The RAM depicts the assignment of each control account to a single manager. When resource values are applied to these relationships, it may be referred to as a dollarized RAM.	
RESPONSIBLE ORGANIZATION	The organizational unit responsible for accomplishment of assigned work scope.	
RISK ASSESSMENT	The definition of risk management that identifies and analyzes potential program risk events in terms of probability and their consequences/impacts.	
RISK/OPPORTUNITY REGISTER	A risk/opportunity management tool used by the program manager and program personnel that provides a means of recording and quantifying the identified risks/opportunities.	
ROLLING WAVE	The continuous process of converting Summary Level Planning Packages into control accounts and control account Planning Packages into Work Packages.	
SCHEDULE	A plan that defines when specified work must be done to accomplish program objectives on time.	
SCHEDULE MARGIN	A management method for accommodating schedule contingencies. It is a designated buffer within the schedule and does not have assigned resources.	
SCHEDULE PERFORMANCE INDEX (SPI)	The ratio of work accomplished to work planned to be accomplished, as measured by the associated budget value.	



EVM TERM	EVM DEFINITION			
SCHEDULE RISK ASSESSMENT (SRA)	A process which uses statistical techniques to identify technical, programmatic, and schedule risks in a program and quantifies the impact of those risks on the program's schedule.			
SCHEDULE VARIANCE (SV)	A metric for schedule performance on a program. It is the mathematical difference between Budgeted Cost for Work Performed and the Budgeted Cost for Work Scheduled. A positive value is a favorable condition, while a negative value is unfavorable.			
SCHEDULE VISIBILITY TASKS (SVTs)	Tasks, activities or milestones in the Integrated Master Schedule (IMS) that increase management visibility and functionality of the schedule for non-Performance Measurement Baseline related items. SVTs are included in the IMS to characterize potential impacts to the logic-driven network.			
SINGLE POINT ADJUSTMENT (SPA)	Process that sets existing contract cost and/or schedule variances to zero and typically accompanies a re-plan of all remaining effort with the goal of completing the program on schedule and on budget.			
STATEMENT OF WORK (SOW)	Contractual document that defines the work scope requirements for a program.			
STATUS MEETING	A meeting to report program progress and performance towards achieving deliverable targets and any foreseeable concerns or issues that may cause delays or problems.			
SUBCONTRACTOR	An entity in private industry which enters into a contract with a prime Contractor that has entered into a contract with the government.			
SUMMARY LEVEL PLANNING PACKAGE (SLPP)	An aggregation of work for far-term efforts that are not able to be identified at the control account level, but can be distributed to reporting level Work Breakdown Structure elements (and, therefore, are not "Undistributed Budget").			
SYSTEM DESCRIPTION (SD)	The set or series of integrated process descriptions/procedures that describe a Contractor's EV System.			
TASK	An element of work performed during the course of a program. A task/activity has an expected duration, expected cost and expected resource requirements. Some systems may define task/activity at a level below the Work Package while other systems do not differentiate between the two.			
TOTAL ALLOCATED BUDGET (TAB)	The sum of all budgets allocated to the contract. TAB consists of the Performance Measurement Baseline and all Management Reserve. In the event an Over Target Baseline is in place, the TAB must reconcile to the Contract Budget Base and any recognized over target budget.			
UNDEFINITIZED WORK	Authorized work for which a firm contract value has not been negotiated or otherwise determined.			
UNDISTRIBUTED BUDGET (UB)	Budget associated with specific work scope or contract changes that have not been distributed to a control account or summary level Planning Package.			



EVM TERM	EVM DEFINITION		
USAGE VARIANCE	A variance relative to material that is equal to the budgeted quantity less the actual quantity multiplied by the budgeted unit price, (i.e., (Budgeted Quantity - Actual Quantity) x Budgeted Unit Price.)		
VARIANCE AT COMPLETION (VAC)	The difference between the Budget at Completion (BAC) and the Estimate at Completion (EAC) (VAC = BAC – EAC). It may be calculated at any level from the control account up to the total contract. It represents the amount of expected overrun (negative VAC) or underrun (positive VAC).		
VERTICAL INTEGRATION	Demonstrates the consistency of data between the various levels of schedules and consistency of data between various Work Breakdown Structure elements and/or Integrated Master Plan/Integrated Master Schedule elements (if applicable) within the schedules.		
WORK AUTHORIZATION DOCUMENTATION (WAD)	A Contractor's internal process for authorizing the commencement of program work. All work within a program is described in terms of work scope, budget and schedule and authorized through the work authorization system.		
WORK BREAKDOWN STRUCTURE (WBS)	A hierarchical product-oriented division of program tasks depicting the breakdown of work scope for work authorization, tracking, and reporting purposes.		
WORK BREAKDOWN STRUCTURE (WBS) DICTIONARY	A listing of WBS elements with a description of the work scope content in each element. The work descriptions are normally summary level and provide for clear segregation of work for work authorization and accounting purposes.		
WORK PACKAGE (WP)	Natural subdivision of Control Accounts. A WP is simply a task/activity or grouping of work. A WP is the point at which work is planned, progress is measured, and earned value is computed.		



Appendix B - Examples of Agile EVM Progress Tracking Charts

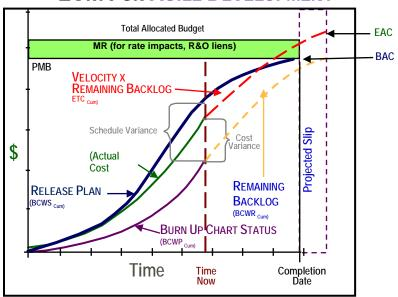
Graphs can be created that overlay Agile program data metrics on the EVM calculations and metrics to show how Agile may be used to perform EVM analysis for a program with the Agile-EVM model of application. For example, a graph connecting Story Points (associated with completed weighted Stories) burn-up status with Performance Management Baseline (PMB) type data as a plot. This is illustrated below in Figures B-1, B-2 (Lockheed Martin Platinum Card) that illustrates both PMB and completed Story burn-up in Story Points.

Figures B-1 and B-2 are the copyright of Lockheed Martin Corporation and are included in this guide. Figure B-3 is a slightly different example from Rockwell Collins that shows explicitly the progress as measured via Story Points associated with completed Stories in the Agile Tool as "bars" on the graph as indexed by the left axis, along with the costs as indexed by the right axis to be able to visually see any disconnects or trends. Figure B-4 shows an example program-level remaining weighted Stories burndown chart in Story Points courtesy of Raytheon with both overall status and forecasted Sprint iteration number the program will complete. All figures were used with permission.



PLATINUM CARD

EVM FOR AGILE DEVELOPMENT



Variances Positive is Favorable, Negative is Unfavorable

Cost Variance CV = Burn Up Status – Actual Cost (BCWP – ACWP)

CV % = (CV / BCWP) * 100

Schedule Variance SV = Burn Up Status - Release Plan (BCWP - BCWS)

SV % = (SV / BCWS) * 100
Variance at Completion
VAC % = BAC - EAC
= (VAC / BAC) * 100

DoD Metrics

Favorable is > 1.0, Unfavorable is < 1.0

Cost Efficiency CPI = Burn Up Status / Actual Cost (BCWP / ACWP) Schedule Efficiency SPI = Burn Up Status / Release Plan (BCWP / BCWS)

Program Agile Team Estimate @ Completion

ETC = Velocity x Remaining Backlog

EAC = Actual Cost + (Velocity x Remaining Backlog)

Independent Estimate @ Completion

 $= \text{Actuals to Date} + [(\text{Remaining Work}) / (\text{Performance Factor})] \\ \text{EAC}_{\text{CPI}} = & \text{ACWP}_{\text{CUM}} + [\text{Remaining Backlog / CPI}_{\text{CUM}}] \\ & = \text{ACWP}_{\text{CUM}} + [(\text{BAC} - \text{BCWP}_{\text{CUM}}) / \text{CPI}_{\text{CUM}}] \\ \end{aligned}$

 $EAC_{Composite} = ACWP_{CUM} + [Remaining Backlog / (CPI_{CUM} * SPI_{CUM})]$ $= ACWP_{CUM} + [(BAC - BCWP_{CUM}) / (CPI_{CUM} * SPI_{CUM})]$

To Complete Performance Index (TCPI) = Work Remaining / Cost Remaining

TCPI_{EAC} = Remaining Backlog / (Velocity * Remaining Backlog)

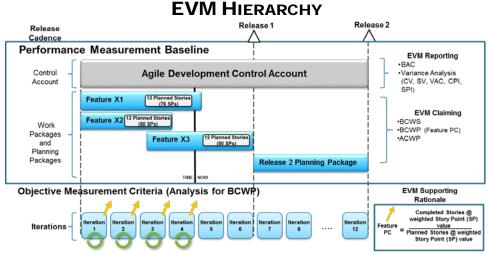
= (BAC - BCWP_{CUM}) / (EAC - ACWP_{CUM})

©2013.Lockheed Martin Corporation. All Rights Reserved.

Figure B-1: Front side of example "Platinum Card" for Agile EVM, indicating both Agile (Burn-Up) and EVM (PMB) baseline plan and progress data.



AGILE DEVELOPMENT



Agile Terminology

Backlog Collection of features and user Stories the agile team will work on at some point in the future

Burn Up Chart Representation of the amount of user Stories completed

Feature Coherent business function or attribute of the product or system. A single feature typically is

implemented through many Stories. Features provide the basis for organizing Stories

Iteration (Sprint) Time period of fixed length during which the agile development team produces an increment of

completed product

Release Plan Schedule for releasing products into productive use, made up of features and user Stories

Stories (User) Small system function with well-defined success criteria that can be developed by one team

within one iteration. User Stories define the work that must be done to create and deliver a

feature

Story Points Characteristics of a user Story; relative size measurement used by agile teams for work product

estimation

Velocity Measures amount of work a team can complete in an iteration, typically in Story Points; used to

measure how long it will take a particular team to deliver future outcomes by extrapolating on the

basis of prior performance

Acronyms

ACWP	Actual Cost of Work Performed	Cost actually incurred in accomplishing work performed
PC	Percent Complete (BCWP)	BCWP claiming criteria for Feature (completed/planned Stories)
BAC	Budget At Completion	Total budget for contract through any given level
BCWP	Budgeted Cost for Work Performed	Value of completed work in terms of the assigned budget
BCWS	Budgeted Cost for Work Scheduled	Time-phased Budget Plan for work currently scheduled
CA	Control Account	Management point for planning/controlling scope/schedule/budget
EAC	Estimate At Completion	Estimate of total cost for contract through any given level
ETC	Estimate To Complete	Estimate of total cost for remaining work
MR	Management Reserve	Budget withheld by PM for unknowns/risk management
PMB	Performance Measurement Baseline	Contract time-phased budget plan, cost/schedule/technical objectives
PP	Planning Package	Far-term CA activities not yet defined into Work Packages
SPs	Story Points	Characteristics of a user Story. Relative size measurement
TAB	Total Allocated Budget	Sum of all budgets for work on contract
TCPI	To Complete Performance Index	Efficiency needed from 'time now' to achieve the EAC
WP	Work Package	Near-term, detail-planned activities within a CA

©2013.Lockheed Martin Corporation. All Rights Reserved

Figure B-2: Back side of example "Platinum Card" for Agile EVM.



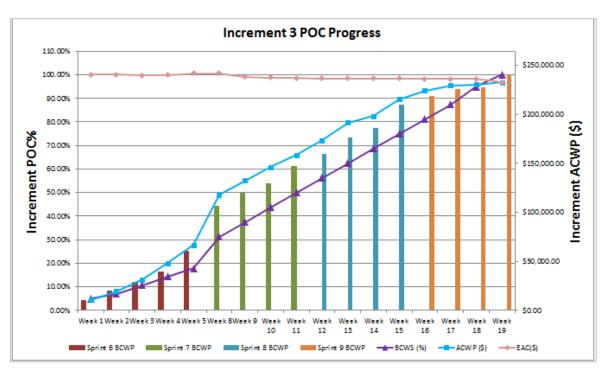


Figure B-3: Example of a progress tracking report indicating both Agile and EVM progress data on graph.

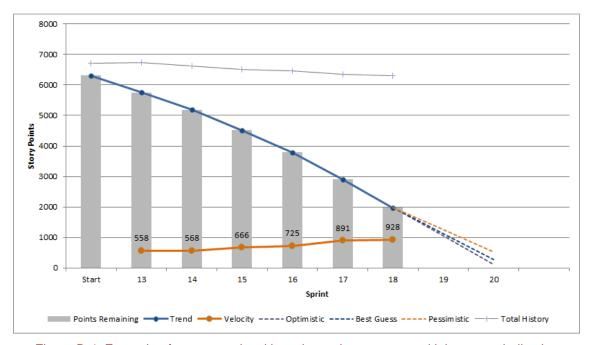


Figure B-4: Example of a program level burndown chart across multiple teams, indicating overall status and predicted completion Sprint.



Appendix C - References

- Agile Planning and Estimating, Mike Cohn, 2006, Pearson Education, Inc., ISBN 0-13-147941-5
- Scaling Lean & Agile Development, Craig Larman, Bas Vodde, 2009 Pearson Education Inc., ISBN-13: 978-0-321-48096-5
- 3. *The Software Project Manager's Bridge to Agility*, Michele Sliger and Stacia Broderick, 2008, Pearson Education, Inc., ISBN-13: 978-0-321-50275-9
- A Compendium on The Application of EVM to Agile Development and The Application of Agile Development to EVM, Glen Alleman, Eric Christoph, Luis C Contreras, Andrea Nibert, Ray W Stratton, Ron Terbush, Howard Zillman, The Measurable News, 2015.01 Issue, pp 11-38.
- 5. Digital Playbook TechFAR Handbook, draft
- 6. Dean Leffingwell et al, the <u>Scaled Agile Framework® creator's website</u>; specifically, Story Point normalization method under the section titled Normalizing Story Point Estimating:
- 7. <u>Scaled Agile Framework®</u> (Leffingwell, et. all). The Scaled Agile Framework® ("SAFe®") is a proven knowledge base for implementing Agile practices at enterprise scale.
- 8. <u>DoD EVMS Interpretation Guide</u>, EVMS GUIDELINES: PLANNING, SCHEDULING, AND BUDGETING and REVISIONS AND DATA MAINTENANCE CATEGORIES: Guidelines (10, 28 32)
- 9. The Software Engineering Institute and Carnegie Mellon University Published the *RFP*Patterns and Techniques for Successful Agile Contracting
- 10. <u>The Department of Defense's (DoD) Integrated Master Plan and Integrated Master</u> Schedule (IMP/IMS) Preparation and Use Guide Version 0.9
- 11. DoDI 5000.02
- 12. PARCA Desktop Agile and EVM Guide for PMs
- 13. <u>Seven-Steps to Performance-Based Acquisition</u> (guide/instructions for SOO, PWS and QASP etc.)
- 14. <u>DAU Service Acquisition Mall</u> provides tools and templates to create a performance-based service acquisition requirements



General References on EV Systems, Program Management, and Work Breakdown Structure

- 1. MIL-STD-881, Department of Defense Standard Practice: Work Breakdown Structures for Defense Materiel Items, 3 October 2011
- 2. DoD IPMR Implementation Guide, January 24, 2013
- 3. PMBOK, A Guide to the Project Management Body of Knowledge, PMI
- 4. Practice Standard for EV, PMI
- 5. Practice Standard for Work Breakdown Structures, PMI
- 6. DoD Instruction 5000.02, Operation of the Defense Acquisition System
- 7. SAE International EIA-748-C EV System (EVMS) Standard (EIA-748)
- 8. EV Systems EIA-748-C Intent Guide, April 29, 2014, NDIA
- 9. Performance Assessments and Root Cause Analyses (PARCA)
- 10. Scrum Alliance
- 11. The Agile Alliance
- 12. The Software Project Manager's Bridge to Agility, Sliger, Michele; Broderick, Stacia, 2008



Appendix D - Product Roadmap, Release Planning, and Rolling Wave Planning Products

This appendix elaborates on the Agile project planning process and integrating it with the EVM planning process introduced in Sections 2.1, 2.2, and 3.3.

Product Planning: Product Backlog and Product Roadmap

The Product Backlog is the prioritized list of system functionality required for the project or program. The Product Roadmap is the time-phased delivery plan for the functionality in the Product Backlog. The Product Roadmap is also referred to as the "Program Roadmap" or "Release Roadmap".

The Product Backlog and Product Roadmap are created during Product Planning, the initial program planning performed, usually during the proposal time frame or at program start, at the latest. During Product Planning, the Product Owner(s) and customer representatives specify and prioritize the initial set of system Epics/Capabilities needed to deliver the contractually required system, thus forming the initial Product Backlog. The System Epics/Capabilities are then prioritized into Cadence Releases and aligned with the customer deliveries, thus forming the Product Roadmap. The Epics/Capabilities shown in the Roadmap reflect the full program scope (as defined in the Statement of Work or Statement of Objectives). Note that some Epics/Capabilities flow into Customer Deliveries with defined dates that may not coincide with the completion of a particular Cadence Release. See Figure D-1 below for an example Product Roadmap.

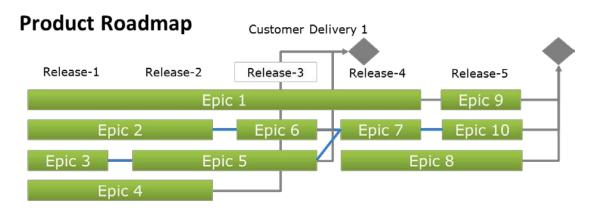


Figure D-1: The initial Product Roadmap completes the Epics/Capabilities planning and incorporates customer delivery milestones.

Release Planning: Cadence Release Plan

With the initial Product Backlog and Product Roadmap established, the program conducts Cadence Release Planning. The objective of Release Planning is to establish the functionality to be implemented within the program's next Cadence Release. In Release Planning, the Product Owner(s) decompose Epics/Capabilities from the Product Roadmap into a lower-level expression of system functionality called Features. A Feature is a piece of an Epic/Capability that can be completed within one Cadence Release. This sizing to one Cadence Release is what distinguishes the Feature from its associated Epic/Capability. The Release Plan then is the set of Features planned to be implemented in that Cadence Release. In Figure D-2 the Product Roadmap includes the Features for the first Cadence Release.



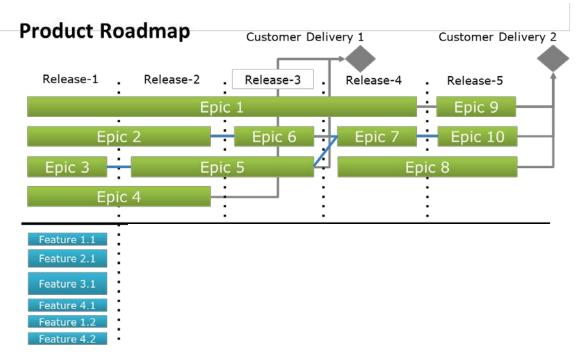


Figure D-2: The updated Product Roadmap completes the Features planning for Release-1.

It is often the case that programs desire to have a Feature-level view of the Product Roadmap beyond the current or just-planned Cadence Release. In this case, the program establishes broadly-defined Features for future Cadence Releases. In Figure D-2, the Product Roadmap shows the Release Plan for the Cadence Release as well as initial Features for Releases 2 and 3. Programs are cautioned that planning Features beyond the next Release can add unnecessary and wasteful work to keep the detailed plan up to date because of emerging or changing Customer needs and other knowledge gained from the execution of the earlier Cadence Releases. Where a program has well-defined, predictable, and stable product definition and customer needs for the duration of the program, it may be appropriate to plan to the Feature level of detail for the whole program, and periodically review the Roadmap at Release Planning events for currency and needed updates.

The roadmap must also be of appropriate detail to model key product dependencies (as shown with the Epic/Capability dependencies in Figure D-3) to demonstrate the critical path. Roadmap updates may impact the EVM Performance Measurement Baseline and should be dealt with per the company's EVM System Description for baseline change management. As needed, results from Release Planning events are fed into subsequent IMS rolling wave planning activities to update and synchronize the Agile and EVM planning products.



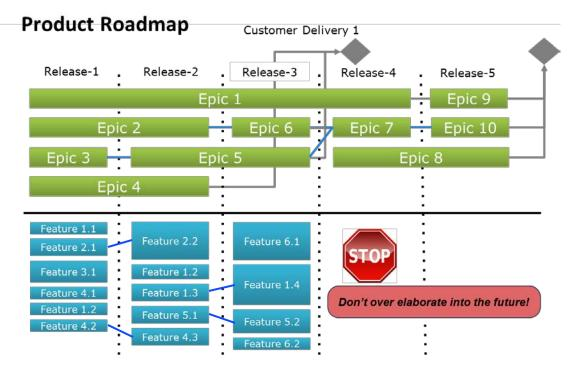


Figure D-3: An alternate updated Product Roadmap with planning to three Releases out.

Figure D-3 provides an alternative updated Product Roadmap that completes the Feature planning for Release-1 and provides initial Features for Release-2 and Release-3. Planning three releases out could be done given stable Epic/Capability plans.

The process to create and maintain a Product Roadmap includes the following steps:

- 1. Create, size, and prioritize Epics/Capabilities, which provide the highest level of product definition in the Product Backlog for the full scope of work.
- 2. Bin the Roadmap Epics/Capabilities into Cadence Releases based on factors such as priority (to maximize value delivery), product dependencies, and risk reduction. Include any fixed-date customer milestones and show product dependencies to support them.
- 3. Decompose, size, and prioritize near-term Epics/Capabilities into Features for the first 2-3 releases, or longer, as needed to understand key product dependencies.
- 4. Refine the roadmap with those decomposed products.
- 5. Review the roadmap with the customer and other key stakeholders to gain concurrence on this high-level program plan.
- 6. Periodically review and update the Product Roadmap, nominally in alignment with Release Planning events, filling in upcoming releases with Epics/Capabilities decomposed into Features from the updated Product Backlog. Some Features in future Cadence Releases may not be completely decomposed; each ensuing Release Planning event for that release completes the Feature decomposition, updating both the Product Roadmap and Product Backlog.

Note the granularity of a Roadmap depends on the size of the program – a small program with one or two Agile teams may only need a single page roadmap while a 40-team SAFe® -based program with multiple major value streams requires something much more substantial.



Aligning the Release Planning Results with the EVMS PMB

The following activities are generally necessary to define and maintain traceability between the Agile and the Performance Measurement Baseline to support EVM, and further validate the Product Backlog satisfies a program's contract Statement of Work or Statement of Objectives. Note the initial traceability and mapping of high-level Agile products (e.g., Epics/Capabilities) to control accounts should have been established at program start to define the Performance Measurement Baseline. The activities listed below should be accomplished or revisited to maintain the performance measurement baseline upon completion of each Release Planning event. They should occur before the start of the Release planned work.

Product Backlog Activities:

- Mapping or re-Mapping of Features to Work Packages or Planning Packages (e.g. each Feature has a WP attribute, with the value set to the specific WP for that feature). This mapping/re-mapping activity is primarily an exercise in successive and iterative refinement to the established baseline.
- Optional: Mapping of Features to the Cadence Release (e.g. each Feature has a Cadence Release attribute, with the value set to the specific Cadence Release for that feature). This is useful for determining Feature status on a Cadence Release basis. For example, you may want to know the Feature Percent Complete of all Features in Cadence Release 3.
- <u>Update any tools used to determine EV percent complete with the new Features</u> (e.g. Agile Management tool or Excel workbooks)

Integrated Master Schedule Activities:

- The IMS is updated with new work packages for the rolling wave; the rolling wave and IMS updates are aligned with Release Planning
- Rolling wave Baseline Change Requests are approved and Work Authorizations signed off
- Optional (but very helpful): Conduct a rolling wave outbrief with Control Account Managers/Product Owners (CAMs/POs) that reviews the mapping of WP to CAMs/POs, mapping of Features to work packages, as well as work package budgets and periods of performance. This sets the expectations of EVM impacts as a result of rolling wave planning, which was informed by the completed Release Planning event.

Prior to Starting a Work Package:

 Verify stories have been created for all Features in the work package so that Percent Complete can be calculated.

Context and Role of the Product Roadmap, Relationship to the IMS

The Product Roadmap often forms the foundation for the IMS. The roadmap shows the planned sequence of product development, includes key product dependencies and relationships to customer milestones, and provides a basis for subsequent rolling wave planning. The different and complementary roles of the Product Roadmap and Integrated Master Schedule are summarized in this section.

The Product Roadmap can precede and inform IMP and IMS development, and even supplement the IMP when Definition of Done and assignment of Events, Accomplishments, and Criteria are completed. The Product Roadmap defines the sequence of work related to product elements or capabilities which require effort to complete along with their top level time-frames. Thus, the initial Product Roadmap at the Epic/Capability level should be developed to define the



required work at a summary level before the IMS is developed to define activities and logic. As the lower level details in the Product Roadmap are generated, including Features for nearer-term Cadence Releases, the IMS can be generated shortly thereafter in an initial planning or rolling wave activity. The IMS is synchronized with the Product Roadmap in terms of major dependencies, sequences of work, and coordination of Release Planning events to rolling wave events.

The networking logic in the IMS, often at a work package detailed level in near term and at a planning package level in following rolling wave periods, allows critical path analysis. Equivalently the Product Roadmap captures dependencies and sequences at a top level throughout the program (Epic/Capability level). However, the Product Roadmap sequence can, where no dependency dictates otherwise, also reflect a product element's priority for value delivery as well as its predecessors and successors.

The IMS tasks have a defined duration, which in the Product Roadmap is initially only defined at the Epic/Capability level (Epic/Capability duration defined as an integer number of releases). Features are binned into a particular Cadence Release and no duration is assigned. This dissociation of work from duration and restriction of detail planning to only the nearest few Cadence Releases originated from the low predictability for more detailed work and for work planned to take place in the longer term. Similarly, rolling wave planning to flesh out IMS planning package summary tasks reflects the lack of predictability in longer term and more detailed tasks. The IMS tasks only reflect the planned Features with baselined durations at the completion of Cadence Release Planning and rolling wave planning for the upcoming release.

The process of reviewing and updating the Product Roadmap and the IMS should be designed to be synchronized and complementary. When a Release Planning event is completed, and the sequence and definition of work to build product elements/capabilities is documented, impacts to the IMS can be flowed into a subsequent rolling wave planning event or as a schedule change subject to approvals defined by the EVM System Description. Care must be taken to promptly recognize and capture impacts from the Release Planning events into the EVMS performance measurement baseline as needed before the pertinent work starts. This time-sensitive flow avoids timing conflicts with the freeze period (See Sections 3.4 and 5.5) and avoids significant lag between the work planned and the work contained in the performance measurement baseline. Reconciliation of planning and financial business rhythms, as well as review of the EVM System Description, is warranted to achieve a smooth and timely flow from work planning to execution.



Appendix E – IBR Considerations

Initial Baseline Review (IBR) considerations for a program implementing Agile Development Methodologies.

An important event for any program starting up a new scope of work is a comprehensive review of the program plan to confirm that the "performance measurement baseline covers the entire scope of work, the work is realistically and accurately scheduled, the proper amount and mix of resources have been assigned to tasks, and proper objective indicators have been selected for measurement of task accomplishment." (NRO IBR Team Handbook) The Initial Baseline Review (IBR) is focused on the achievability of the program plan. It is not a process review.

Purpose: The purpose of this section is to provide the program reviewer with a list of artifacts and processes that can be used to augment standard IBR artifacts when evaluating programs implementing Agile methods. Accordingly, the matrix below is not a comprehensive IBR checklist, but is limited to items that support the portions of the plan related to Agile methods.

Value Statement: The value in the information below is that it provides prompts for the reviewer on areas to explore and questions to ask when looking at Agile artifacts in relation to evaluating the soundness of the program plan.

Assumptions: Items in the matrix provided here correlate to the artifacts and processes described elsewhere in this NDIA Agile EVM Guide. For programs whose Agile implementations differ from what is described in this Guide, some or all of the items in the matrix below may not apply.

The columns in the table are set up as follows:

- IBR Project Management Constraints (adapted from: A Systems Approach to Planning, Scheduling, and Controlling, 6th edition; Project Management Institute, Project Management Body of Knowledge)
- Area of Focus: Topics to be explored in the focus area related to baseline achievability.
- Typical IBR Artifacts: Artifacts that support the Area of Focus discussion.
- Agile Specific Artifacts or Processes: Unique to "agile" tools, artifacts and processes that would provide the information that support the Area of Focus discussion.
- Attributes of Agile Artifacts or Processes: Content in the artifact or process would indicate a robust well-thought out plan.



IBR Project Management Constraints	Areas of Focus	Typical IBR Artifacts	Agile Specific Artifacts or Processes	Attributes of Agile Artifacts or Processes
Scope	Ensure the program has captured all the customer requirements, including an understanding of the operational concept	SOWWBS/DictionaryIMPWADsMOD	Product Backlog	At a minimum, contains a set of work items (typically called Capabilities or Epics) that cover the full breadth of the contract's technical scope. Backlog items map to the WBS Backlog items have size estimates* and acceptance criteria ** Requirements (top level specs, SOW) are mapped to Backlog items to demonstrate the Backlog encompasses the full scope of work
Time	Ensure the program has a viable IMS that supports the IMP, meets required integrity standards and demonstrates execution realism	 Contract Milestones Program Summary Master Schedule IMS Schedule Risk Analysis 	Roadmap	Roadmap: Scope is included at a reasonable level of fidelity (capability/EPIC) and that there is a reasonable ordering of that scope over time. Roadmap shows sequencing of scope and alignment to program milestones. Detail should be sufficient to facilitate critical path in the IMS, Roadmap includes scope item size estimates Roadmap consistent with staffing plan based on Roadmap item size estimates IMS baseline is informed by the roadmap at an adequate level to insure proper schedule controls based on the program's approach to execution (incremental, Flexible, Defined deliverables) Dependencies in the IMS represent the sequence of activities needed to complete the product. Discrete IMS tasks represent work scope, not agile cadence "time box events" that occur on a regular cycle (e.g. sprints, iterations, cadence release cycles)
Budget	Ensure the entire scope of work is included in a budget baseline and that adequate	Budget Logs (CBB)CAPsBOEs	Product Backlog	Product Backlog: Capabilities include a size estimate* based on assessment of technical size and complexity. The size estimate should be relatable to the



IBR Project Management Constraints	Areas of Focus	Typical IBR Artifacts	Agile Specific Artifacts or Processes	Attributes of Agile Artifacts or Processes
	management reserve exists			budget value of the corresponding control account. Mapping of capabilities/EPICs/Features in the Backlog to control accounts in the EVMS must exist.
Resources	Ensure the organization structure is appropriate for the program requirements and the staffing plan is credible. Ensure the program has the appropriate facilities, tools and other infrastructure in place	 CAPs by EOC Org Chart/OBS RAM Roles & Responsibilities (RACI) Staffing Plan 	Agile teams defined Infrastructure for agile development defined (tools, environments, configurations, etc.) including the Agile management tool	 The program can demonstrate that the organization has the skills necessary to execute the program using agile methods or has a plan for obtaining them. The program provides an overview of the Agile team collaboration approach (e.g.co-location, facility/communication resources that support agile method efficiencies). Environments are established to support agile continuous integration and test, if applicable. If not already established, the program can demonstrate it has a plan for establishment. The OBS is structured to support the way the program intends to manage the work and supports the WBS / Control Account breakout (e.g. Capabilities/Epics map to Control Accounts).
Quality	Ensure the program has a clear acceptance strategy for customer "sell off" defined. Ensure schedule status is recorded accurately and schedule tasks have clear exit/acceptance criteria	 Quality Management Plan Quality Assurance Plan Quality Metrics 	Product Backlog	Capabilities/Epics have documented acceptance criteria ** based on intended functionality. All work is documented in the backlog
Risk	Ensure the program has established a Risk & Opportunity board conducted in accordance with the Risk & Opportunity Management (ROM) Plan	 ROM Plan Risk and Ops Register Risk Mitigation Plans 	Backlog	Backlog identifies significant risks and risk mitigation tasks as appropriate



IBR Project Management Constraints	Areas of Focus	Typical IBR Artifacts	Agile Specific Artifacts or Processes	Attributes of Agile Artifacts or Processes
Project Integration	Ensure the program has implemented effective management processes and business rhythms, including PPM/EVM. Ensure the program approach, plans and processes are sufficient to meet program requirements	EVMS documentation Program Procedures for baseline planning and baseline control CBB Log Technical execution documents and processes: Examples (PMP, SW Dev. Plan, SEMP)	Agile Framework Backlog to IMS/EVMS mapping Roadmap	 Agile Framework: Appropriate to the type of program and deliverables desired, that indicates a well thought out plan. Framework includes Agile business rhythms, cadences etc. Method for estimating "relative sizing" of work (e.g., hours, points) has been defined. defines development process (iterative requirements development approach) supports the type of scope under development (H/W, S/W) describes how the process integrates with other management processes (R&O, PPM/EVM, TPMs) If scaling (e.g., SAFe,) Key roles and Agile Release Trains defined EVM documentation includes instructions and constructs related to traceability from the product backlog to the IMS & EVMS (schedule ID, WBS ID) and how lower level status information in the agile tool (e.g. stories or features) translates into progress in the IMS and work packages (QBD). Roadmap informs Rolling Wave Process & Change management
Customer Relations	Ensure the programs priorities and aligned with the customers priorities	Communication Plan Joint Management Program and Business Management Review documentation, including agendas & participants Org Chart that includes customer roles/mapping	Increment or Release Review agenda and participants	Roles and responsibilities for customer and contractor personnel involved in customer alignment. For example, does customer or contractor fulfill the product owner role? Customer/Contractor approach for developing and maintaining Product Backlog Customer participation in planning events such as increment planning and sprint planning Content, format, analysis method and frequency of Agile measures agreed to with the customer as



IBR Project Management Constraints	Areas of Focus	Typical IBR Artifacts	Agile Specific Artifacts or Processes	Attributes of Agile Artifacts or Processes
		 Feedback (surveys, CPARs) 		part of the program business rhythm and customer reviews.
		Business Rhythm Calendar		
		Program Management Chart Decks		
		Program Action Item Database		

^{*} Size Estimate: Backlog Items include an estimation of the "size" of each item, compared to other items in the backlog in order to determine relative complexity or time required to allocate to each task. Size Estimates are often not hours or dollars based, but use other methods, like story points or T-Shirt sizing to determine relative sizing.

^{**} Acceptance Criteria: Acceptance Criteria are a set of statements, each with a clear pass/fail result, that specify both functional and non-functional requirements, and are applicable at the Epic, Feature, and Story Level. Acceptance criteria constitute Definition of Done.



Appendix F - Agile/EV Guide Contributors

This guide was compiled by the NDIA Integrated Program Management Division (IPMD) Agile/Earned Value Working Group. NDIA IPMD thanks the authors and reviewers from across industry and Government who contributed to the generation and improvement of this publication. Their diverse perspectives, expertise, and insight defined proven practices of Agile on Earned Value managed programs.