

COST ASSESSMENT DATA ENTERPRISE

CADE Vision & Major Initiatives

NDIA Integrated Program Management Division

September 13th, 2017

Daron Fullwood, Director

1994.11

Defense Cost and Resources Center (DCARC) Daron.D.Fullwood.Civ@mail.mil CADE Overview What is CADE?



URL http://cade.osd.mil								
CANT	Cost	Earned Value (EVM)	Acquisition	Technical	Library			
 COST ASSESSMENT DATA ENTERPRISE Actuals: Cost & Technical Data Program and Data Situational Awareness Analysis-Ready Data Downloads Quick-Look Visualizations 	 Analysis-Ready Data Downloads Profit & Fee Visibility on FFP contracts Insight into Prime and Subcontractor 	 Aligned Cost- EVM allows for time-phased analysis Program Health metrics and Visualization Tools 	 Program Information SAR/MAR Annual Funding SAR/MAR Schedule Events CARDs* 	 Software Database Electronic CARDs (eCARDs)* Technical Data Reports* 	 Searchable data for historical reference at your fingertips" Cost Estimates Funding Memos Program Briefings ICEs, SCPs Research Studies 			

CADE is the authoritative data source for estimating & analyzing Major Defense Programs

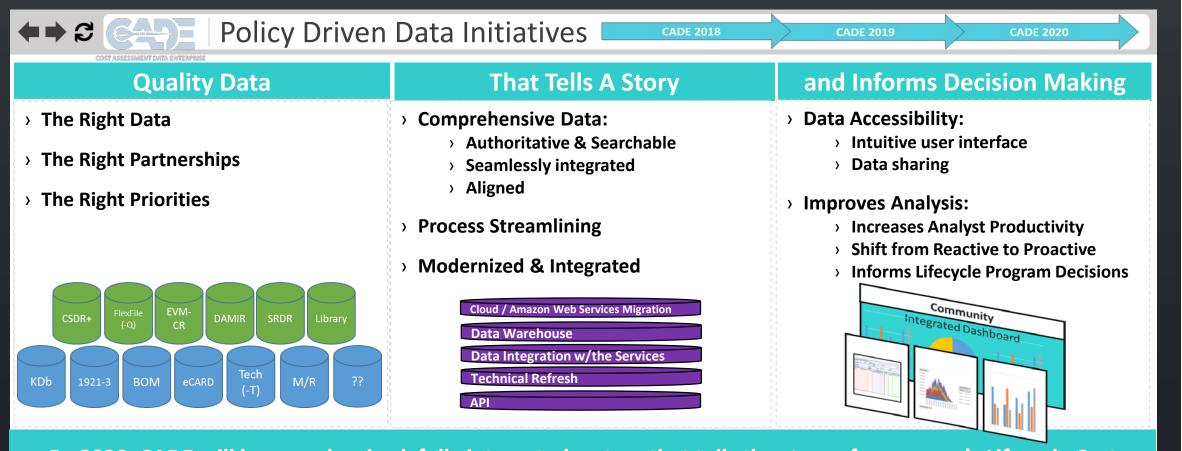


349 Programs

53,875 CSDR Submissions

CADE Overview Top Priorities & Challenges





By 2020, CADE will be a modernized, fully integrated system that tells the story of a program's Lifecycle Cost

Co-Plan Metrics CSDR WBS & EVM WBS are Aligned

DAES Group C (Aug 2017)

48 Programs; 77 Contracts (107 Efforts)

n WBS)
y aligned

61 Contracts (71 Efforts - data points) have both EV & Cost Reports:

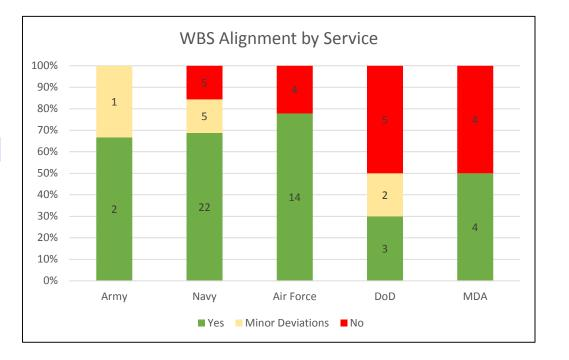
 75% of the data points are naturally aligned (EVM & CSDR WBS) (43 out of 61 Contracts – 39 Exact, 4 Minor Deviations 70%) (53 out of 71 Data Points – 45 Exact, 8 Minor Deviations 75%)

43 Contracts (53 Efforts) are naturally aligned:

- 47% have an EVM WBS reporting at a lower level than the CSDR WBS
- 11% have a CSDR WBS reporting at a lower level than the IPMR WBS
- 42% Either/or/Both



Data Source: EVM-CR August Monthly Compliance Report



4

CADE Vision and Major Initiatives Major Initiatives



Cost

Cost/Quantity Reporting

- Cost Data (CCDRs/1921s) contains most of what analysts need to build an estimate – dollars, hours, quantities, and descriptive tagging
- FlexFiles new generation of cost reporting, government data reporting
- Quantity Report (1921-Q) provides actual account of physical units completed in a streamlined submission process
- *1921-3* improved ways of reporting business unit data

Bill of Materials

 Standardized collection of parts and supplier pricing data

Technical

Technical Reporting

Cost Analysis Requirements Description (CARD) / Technical Data (1921-T) – programmatic and technical descriptions analysts need to build estimates

Software

 SRDRs – software effort, size, and schedule estimating approaches including analogy, parametric, and commercial models

Maintenance & Repairs

1921-M/R – collection of information related to each maintenance event such as the specific system being repaired and reason for failure



Strategic Planning

Co-Planning

- Reporting strategy that aligns CSDR & EVM requirements
- Cooperative planning leads to better data, lower costs, and improved program management

Institutional Knowledge/

Community Support

- What analysts need to know about the data
- Additional contextual information on programs

Cost analysts will have all of this data and institutional knowledge at their fingertips. It will be the exception – not the rule – to go back to industry to do our estimates.

FlexFiles **FlexFiles DID: June 2017**



Data Group A	Data Group B	Data Group C	Major DID Changes since 2015
Report Metadata Approved Plan Number Submission Event Period of Performance Reporting Organization Solicitation Number Date Prepared Classification	Govt. Furnished Information (Co-Plan) WBS Code/Level/Name Order Name End Items End Items End-Order Code Additional Tags #1-#12	Contractor Definitions and Remarks CWBS Dictionary Remarks by WBS element Summary Remarks	 Synchronized definitions and references between the DIDs, data models, and Co-Plan Reorganization of the FlexFile Data Groups Recurring with Time/Quantity now optional Higher level Standard Functional Categories with
Data Group D	Data Group E	Data Group F	optional lower level breakout
Subtotal General and Administrative Undistributed Budget Management Reserve Facilities Capital Cost of Money Contract Fee Price Data Group G Forecasts At Completion (FAC)	Actuals To Date (ATD) Cost Account ID/Name Reporting Period CLIN ID/Name Nonrecurring/Recurring (RT/RQ optional) Ctr Func. Categories Standard Func. Categories Unit/Sublot First/Last Number ATD (Dollars/Hours)	Allocation Method Type ID Allocation Method Name	 New structure for handling multiple Orders (e.g., Lot 1, Lot 2, Lot 3) and multiple End Items (e.g., Variant A, Variant B) within the same FlexFile submission Removed Supplemental Information (e.g. Bill of Material, Floor Hour Report, Hour Per Vehicle Report) Terminology changes to avoid EVMS terms EACs now Forecasts At Completion (FAC) "Cost Account" will be rephrased

FAC (Dollars/Hours)

Areas of Evolution

FlexFile Way Forward Data Submitter

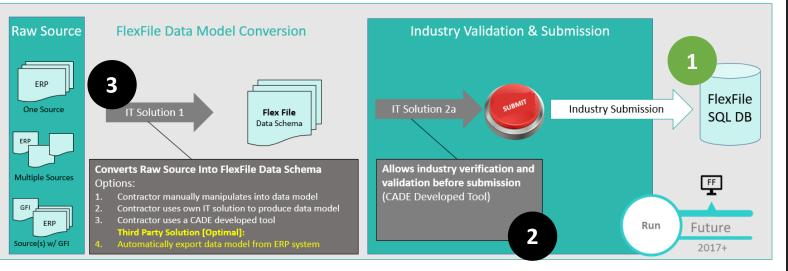


1

2



Industry Overview



Capabilities In Development

Submitters will be able to upload the FlexFile and Quantity Report(s), and recreate 1921 series

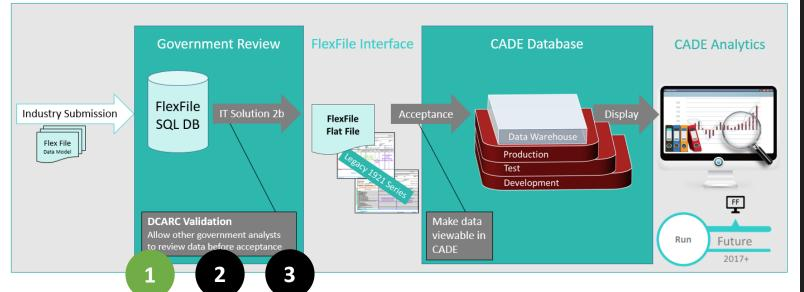
- > Store JSON hanging files
- > Ingest JSON data records
- > Generation of similar 1921 series

Future Capabilities

- Submitters will be able to use an online CADE tool to validate their FlexFile prior to upload
- Submitters will be able to access an
- **3** external online CADE tool to create a FlexFile submission

FlexFile Way Forward Data Reviewers

Government Overview





1

2

3



Capabilities In Development

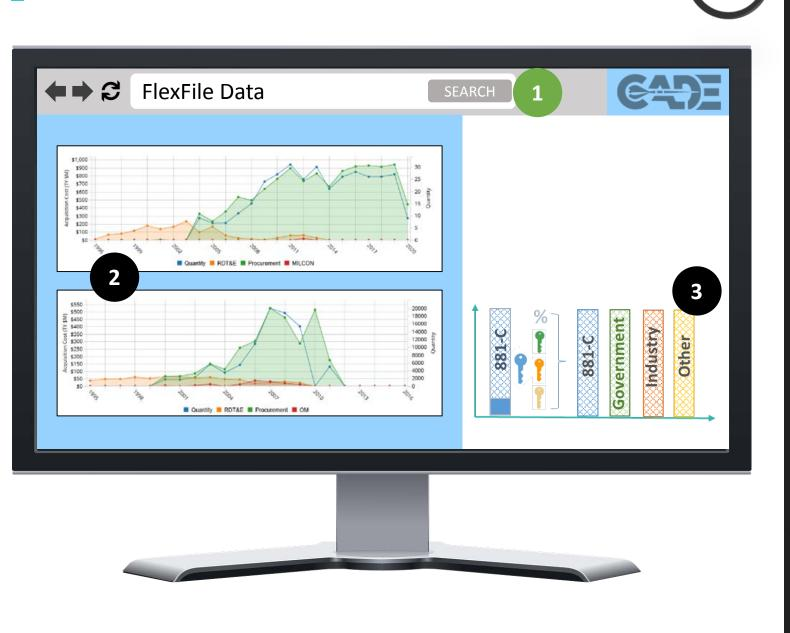
Reviewers will validate the FlexFile

- submissions using the same business rules as today's 1921s
 - > 1921-like report generation
 - > 1921 auto-validation business rules

Future Capabilities

- Reviewers will validate FlexFiles with updated business rules that are specific to FlexFiles
- Reviewers will validate using visuals to
- quickly highlight anomalies and issues with the submission

FlexFile Way Forward Data Analysts





Capabilities In Development

Analyst will access FlexFile data via current CADE capabilities and improved querying interface

1

2

3

- Access to detailed FlexFile and 1921like data via the Data Availability table
- Access to the 1921-like data via the Cross Program Query

Future Capabilities

Analyst will have multiple analytical views to quickly understand the data

Analyst will have insight into the FlexFile

allocations and the ability to adjust without manipulating the source data

> CSDR+ enhance CSDR data

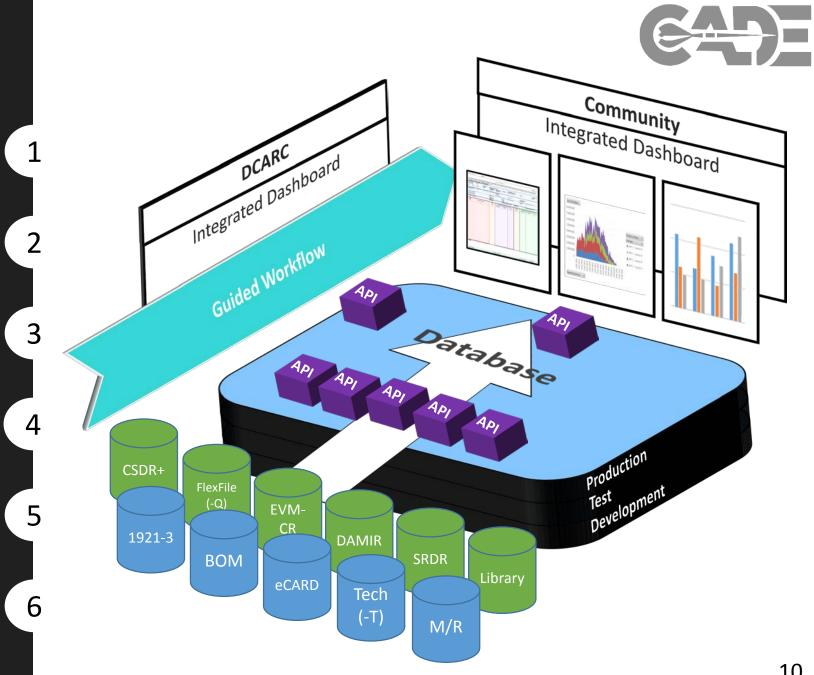
FlexFile (-Q) automated detailed cost data

eCARD consumable program information

Guided Workflow intuitive online program planning

Integrated Dashboard customizable personalized information

API *improved database foundations*



CADE Vision and Major Initiatives Points of contact






11

Director, Defense Cost and Resource Center (DCARC) Daron Fullwood 571-372-4267 Office Daron.D.Fullwood.civ@mail.mil

CADE Help Desk (253) 564-1979 cadesupport@tecolote.com

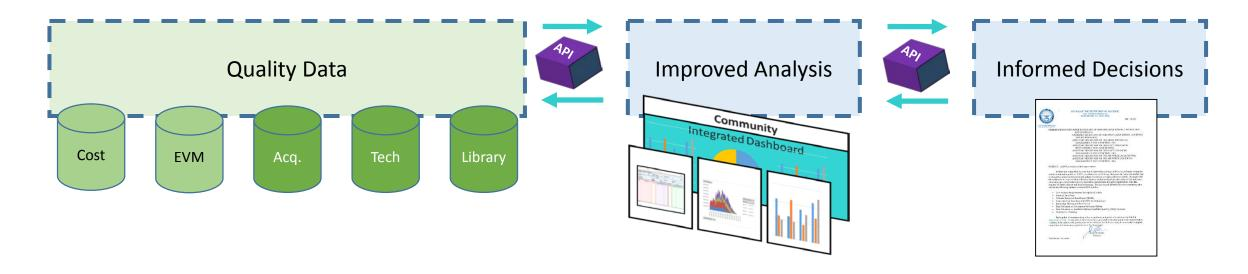
CADE Training Torri Preston 571-372-4270 Office Torri.R.Preston.ctr@mail.mil





CADE Overview
CADE Vision

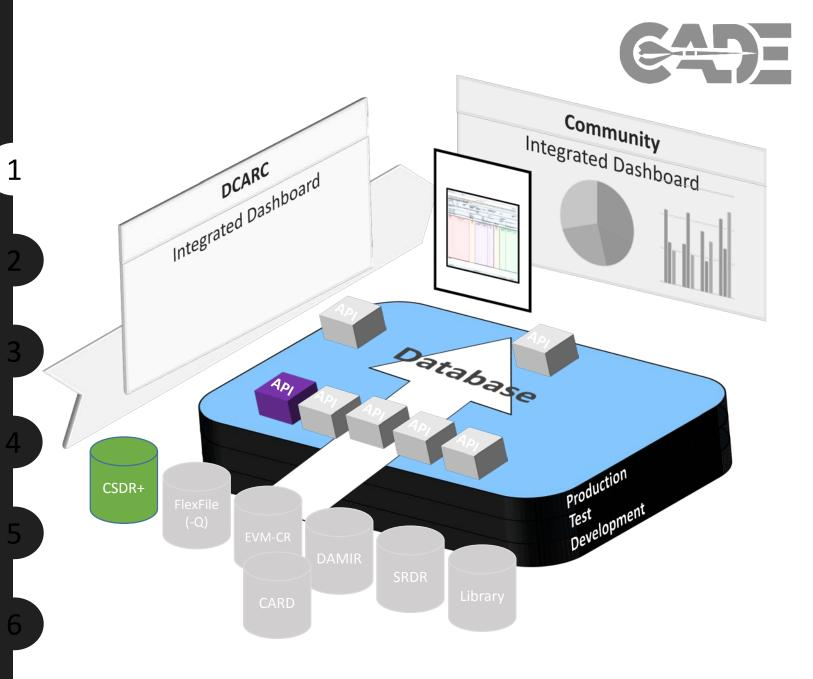
By 2020, CADE will be a modernized, fully integrated system that tells the story of a program's *Lifecycle Cost*



Cost analysts will have the right data and institutional knowledge at their fingertips. It will be the exception – not the rule – to go back to industry to do our estimates.

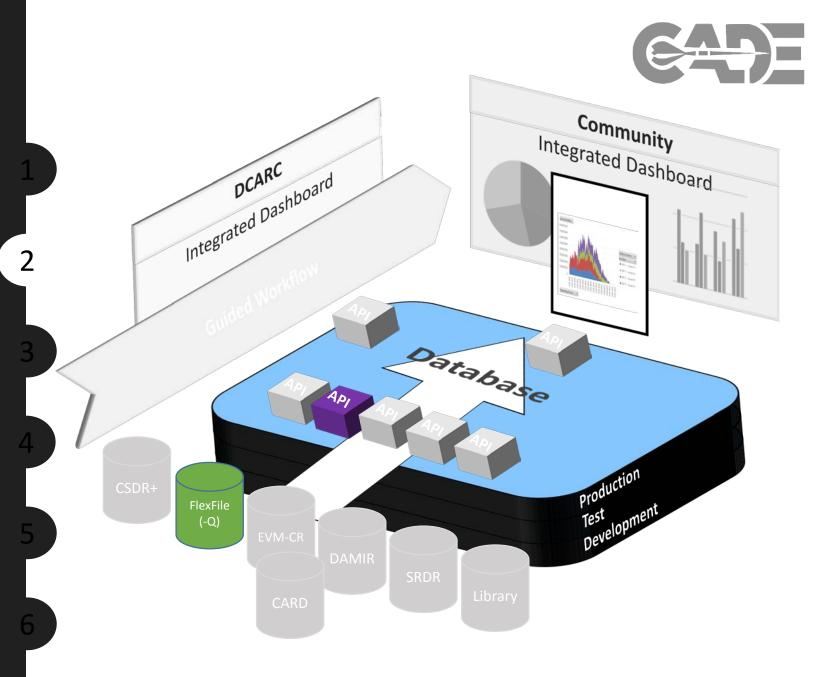
1 CSDR+ enhance CSDR data

- Analyst can find and view all cost
 data in one search
- Cross-program capabilities
 dramatically improved
- Analyst can search data down to lower levels e.g.
- Variants
- Lots
- Commodities



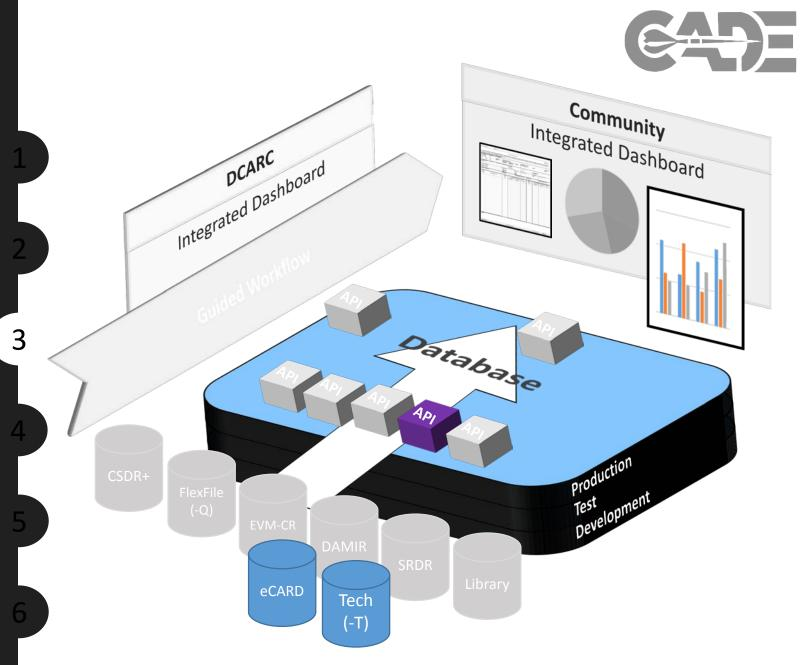
2 FlexFile (-Q) automated detailed cost data

- Insight into the Native cost data:
 Only aggregate data visible in the past
- Ensures Completeness through Allocation & Mapping Visibility
- > Allows multiple modes of analysis
- Increases Efficiency through
 Seamless Data Integration



3 eCARD consumable program information

- Static 400 page document now dynamic and easy to compile and update
- Pertinent information available for cross program analysis



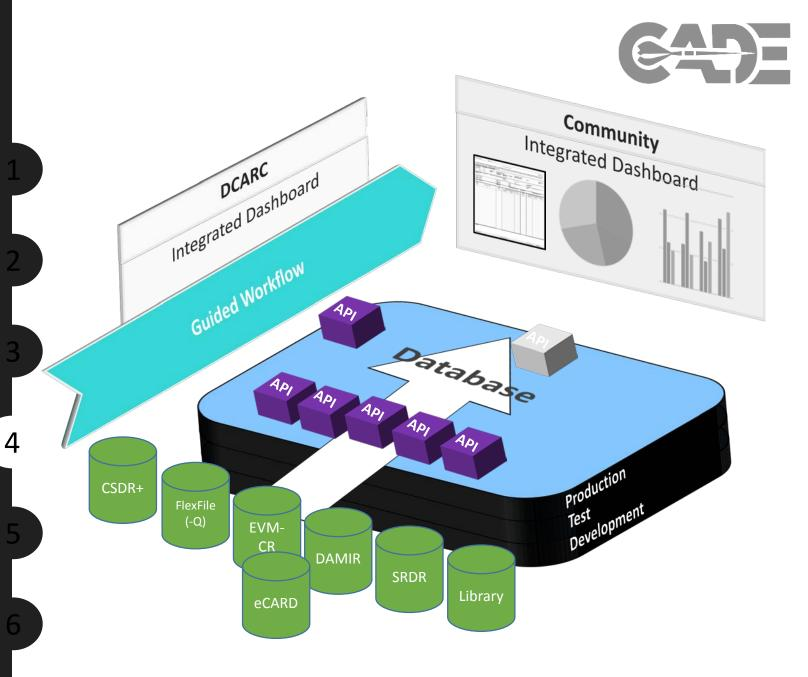
4 Guided Workflow

intuitive online program planning

Monitor & Visual & Measure

> Reduces time and resources to approve CSDR & Co-Plans

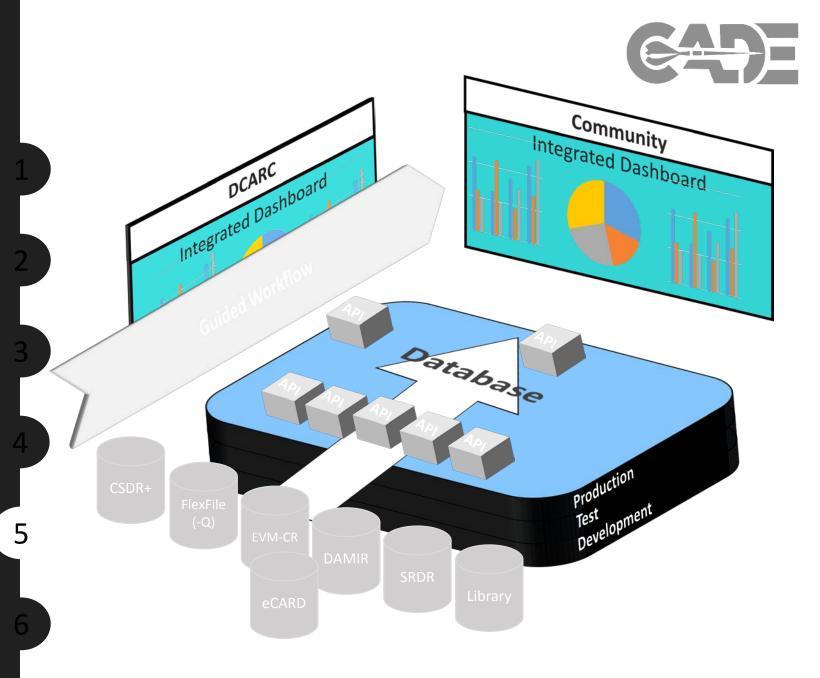
- > End-to-End auditable planning process
 - Maintenance
 - Security
 - Updates & Metrics
- > Intuitive Interface that integrates:
 - Planning
 - Validation
 - Compliance
 - Metrics



5 Integrated Dashboard

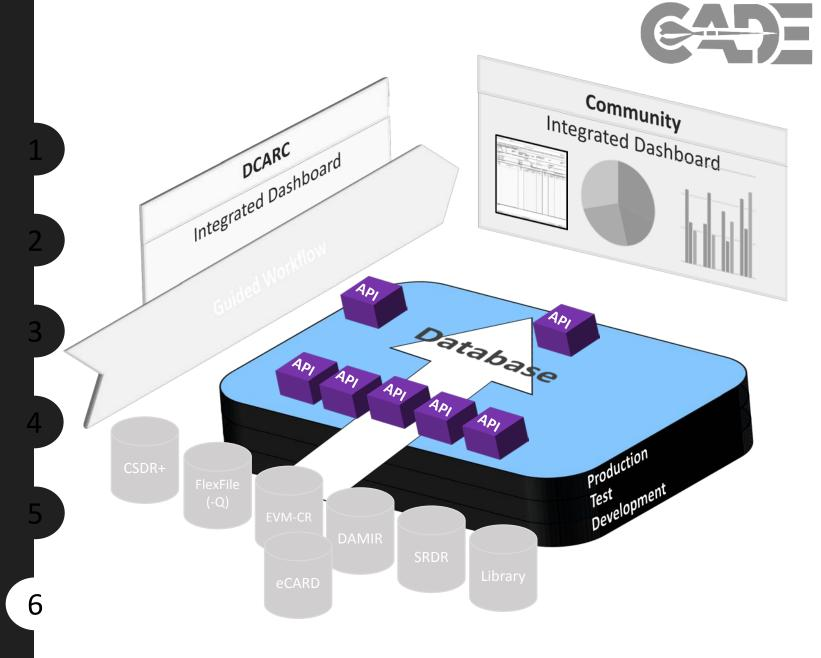
customizable personalized information

- Straightforward insight of available data
- Customizable to analyst needs for efficiency
- > More usable tools for analysis



6 API improved database foundations

- Ensures quick and accurate interface with the database
- Creates a modular design process for expandability
- Automated ability for outside systems to consumer nonproprietary data from CADE



CADE Vision and Major Initiatives Major Initiatives

Cost:

1921-3

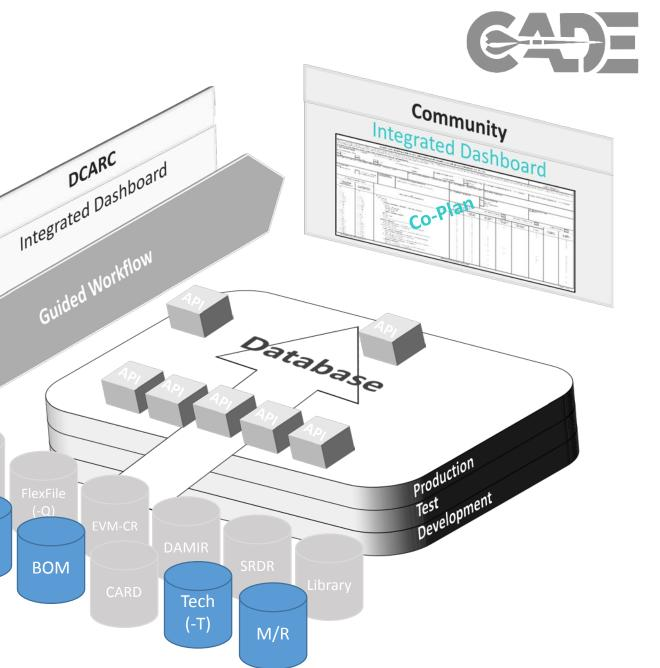
improved ways of reporting business unit data

Bill of Materials Standardized collection of parts and supplier pricing data

Technical Reporting:

Technical Data (1921-T) programmatic and technical descriptions analysts need to build estimates

Maintenance and Repairs (M/R) collection of information related to each maintenance event such as the specific system being repaired and reason for failure 1921-3



CADE Vision and Major Initiatives **CADE** Community



Ø

Cost

FlexFile: CSDR/EVM Co-Plan: 1921-3: Sustainment: Materials:

Daron Fullwood, CAPE John McGregor, AT&L PARCA/EVM Mike Biver and Carol Moore, CAPE Tom Henry, CAPE; Lisa Mably, AFCAA Praful Patel, NCCA

Office Collaboration



AFCAA CEM joint CADE effort, commodity leads, Contract Databases. Software & Technical Data, CARDs, SAR database



FlexFile, JCARD (NAVAIR), Ships WG, CCRL, CER Handbook, SAR database



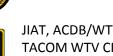
MDA-DCARC alignment, CCRG

Industry

CSDR Focus Group, Joint Training, NDIA, FlexFile Pilot Leads: LMCO, Boeing, NGC, BAE, GDLS, HII, Ball Aerospace CIPTs: Aviation, JSCC, O&S, Software and IT, WTV



USMC BOM/CER Effort

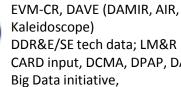


JIAT, ACDB/WTV/Missile prototype, TACOM WTV CIPT, Historical Data Migration

\$



U.S.ARMY



DDR&E/SE tech data; LM&R CARD input, DCMA, DPAP, DAU, Big Data initiative, CSDR/EVM Co-Plans

Technical

SRDR:	
CARD:	
Tech Data:	
MAIS:	
Maintenance & Repair:	

Ranae Woods, AFCAA Curt Khol, CAPE Greg Hogan, AFCAA Richard Mabe, AFCAA Lisa Mably, AFCAA



Service Cost Agency Leads



David Henningsen Katherine McCormack

Duncan Thomas Justin Moul

Ranae Woods **Greg Hogan**

Co-Plan Metrics Cost of CSDR and EVM Reporting



Cost of reporting CSDR	CSDR p	er Report	EVM per Month		
and EVM		Dollars	Hours	Dollars	
Low	13	\$1,130	3.5	\$304	
Average	93	\$7,543	633	\$52,958	
High	296	\$24,200	1569	\$156,886	

Based on 10 data points from different programs and different contractors

- Average of 93 hours per CSDR Report (single submission of 1921, 1921-1, etc.)
- Average of 633 hours per month for EVM/IPMR reporting

Effort varied with:

- Complexity of report
- Amount of automation in reporting
- Program Office intervention

CADE Overview Totals By Commodity



Number of Programs **CSDR** Submissions **EV Reporting Tasks** UAV 293 10 UAV 1332 UAV System of Systems System of Systems 45 12 System Of Systems 2521 Surface Vehicle | 17 Surface Vehicle 18 Surface Vehicle 2068 Space, Missiles, Munitions 17 Space, Missiles, Munitions 8 Space Space 221 13 2852 Space Ship Ship 640 19 Ship 2328 Other 71 Other 199 Ordnance 905 Ordnance | 17 Ordnance 9 Missile 37 Missile 418 11547 Missile Electronic/Auto Software Electronic/Auto Software 632 98 Electronic/Auto Software 4909 BMDS 3 BMDS 7 Aircraft 25413 Aircraft 51 Aircraft 1142 0 20 60 80 100 120 10000 15000 20000 25000 30000 200 400 600 800 40 0 5000 0 1000 1200

Programs = 349

CSDR Submissions = 53,875

EV Submissions = 3,648